Parents' comfort levels with return to school are mixed, but they support funding for mental health, online learning and technology, and health and safety

OPSBA June | Summary

Conducted by Nanos for OPSBA, June 2020 Submission 2020-1668





ONTARIO PUBLIC SCHOOL BOARDS' ASSOCIATION

Leading Education's Advocates





(n) NANOS

Leading Education's Advocates

Ontarians are almost twice as likely to say that spending on public education is more important than eliminating the deficit Ontarians are nearly twice as likely to say that spending on public education is more important than eliminating the deficit. A majority of Ontarians would support or somewhat support restarting schools by having students attend in-person part time as well as online learning, and a majority support a mixed model of education including both in-person and online components. A strong majority say it is important or somewhat important for students at all levels to have real time interaction with their teacher and other students while learning online, and a majority support or somewhat support additional funding for a variety of purposes including increased transportation to schools, support for students with special education needs, and support for marginalized students.

A strong majority say it is important or somewhat important to consider the mental health needs of students, teachers and education workers when thinking of a return to in-person instruction in schools.

Opening schools in September

- Ontarians with children in the public school system have mixed views in terms of their level of comfort with students and staff returning to the school environment in September if the government decided to re-open schools Just over one in two Ontarians with at least one child in the public school system say they would be comfortable (18%) or somewhat comfortable (35%) with students, staff and education workers returning to the school environment if the government decides to re-open schools in September upon the advice of the Chief Medical Officer of Health. Over four in ten say they would be somewhat uncomfortable (25%) or uncomfortable (18%). Four per cent are unsure.
- Just over one in ten Ontarians with children in the public school system say they are likely to keep their child home from school this coming September More than four in ten Ontarians with children in the public school system say they are likely (12%) or somewhat likely (32%) to keep their child(ren) home from school this coming September, while just over four in ten say they are somewhat not likely (22%) or not likely (19%). Fifteen per cent are unsure.





Leading Education's Advocates

• Just over one in four Ontarians with children in the public school system would support a mixed model of education delivery including in-person and online delivery — Over a quarter of Ontarians with children in the public school system would support (26%; 48% somewhat support) a mixed model of education delivery in which a portion of the student's education is delivered in-person and a portion delivered online, while just over two in ten would somewhat not support (12%) or not support this (nine per cent). Four per cent are unsure.

Online learning

- Over six in ten Ontarians say it is important for kindergarten to grade three students to also have real-time interaction with their teacher and other students when undertaking online learning A majority of Ontarians say it is important (64%; 21% somewhat important) for students in kindergarten to grade three to also have real-time/live interaction with their teacher and other students when undertaking online learning, while one in ten say this is somewhat unimportant (five per cent) or unimportant (five per cent). Five per cent are unsure. Residents of the GTA (58%) and the City of Toronto (59%) are less likely to say this is important than residents of Northern Ontario (72%).
- A majority of Ontarians say it is important for students in grades four to eight to also have real-time interaction with their teacher and other students when undertaking online learning Nearly two in three Ontarians say it is important (64%; 27% somewhat important) for students in grades four to eight to also have real-time/live interaction with their teacher and other students when undertaking online learning, while less than one in ten say this is somewhat unimportant (four per cent) or unimportant (two per cent). Four per cent are unsure. Residents of Northern Ontario (72%) and Eastern Ontario (71%) are more likely to say this is important than residents of the GTA (58%) or the City of Toronto (57%).
- Over half of Ontarians say it is important for secondary students to also have real-time interaction with their teacher and other students when undertaking online learning Just over one in two Ontarians say it is important (52%; 32% somewhat important) for secondary students to also have real-time/live interaction with their teacher and other students when undertaking online learning, while just over one in ten say this is somewhat unimportant (eight per cent) or unimportant (four per cent). Four per cent are unsure.

A majority say it is important for students at all levels to have real time interaction with their teacher and other students while learning online





Leading Education's Advocates



- A majority of Ontarians with a child or children in the public school system report their household did experience online leaning during the current school year Ninety-two per cent of Ontarians with two or more children in the public school system report they have experienced online learning during the school year, while 80 per cent of those with one child in the system report experiencing this.
- Two in ten Ontarians who report having experience with online learning during the school year say the experience was positive Just over two in ten Ontarians who report having experience with online learning during the current school year say the online learning experience was positive (21%; 48% somewhat positive), while just under three in ten say their experience was somewhat negative (21%) or negative (seven per cent). Three per cent are unsure.
- Ontarians who report having experience with online learning during the school year mention direct interaction with teachers and one-on-one time in terms of what would have the online learning experience better Asked what would have made the online learning experience better, Ontarians who report having experience with online learning during the school year more often report direct interaction with teachers/one-on-one time (16%), followed by having more live classes/meetings/interactions with peers (13%), better internet connection/better technology/platform (11%), nothing (10%), more resources for parents and students/instructions on what to do (nine per cent), and more structured/organized (seven per cent).
- Ontarians who report having experience with online learning during the school year more often report the online learning sometimes took place in real-time with other students Asked if the online learning took place live in real-time with other students, just over one in two say yes, sometimes (51%), while 32 per cent say it never took place real time, and 17 per cent say yes, all the time. City of Toronto residents are more likely to report it took place in real-time all the time (26%) than residents of Southwestern Ontario (eight per cent), Eastern Ontario (10%) or Golden Horseshoe West (11%). Ontarians with one child in the public school system are more likely to report this took place all the time (21%) than those with two or more children in the system (eight per cent).

NANOS RESEARCH





Leading Education's Advocates

One in four Ontarians who report having experience with online learning during the school year with real-time learning taking place at least sometimes say the experience was useful — A quarter of Ontarians who report having experience with online learning during the school year and who report the online learning took place live in real-time at least sometimes with other students, say the real-time online experience was useful (25%; 53% somewhat useful). Just under two in ten say this was somewhat not useful (14%) or not useful (five per cent), and four per cent are unsure.

Returning to in-person schooling

- Just over one in four Ontarians would support restarting schools by having students attend in-person part-time in addition to online learning More than a quarter of Ontarians say they would support (26%; 45% somewhat support) restarting schools by having students attend in-person part-time, in addition to online learning, while just under two in ten would somewhat oppose (10%) or oppose this (nine per cent). Ten per cent are unsure.
- Three in four Ontarians say it is important to consider the advice of healthcare professionals when thinking of a return to in-person instruction in schools A strong majority of Ontarians say it is important (76%) or somewhat important (19%) to consider the advice of healthcare professionals when thinking of a return to in-person instruction in schools, while two per cent say this is somewhat not important and one per cent say it is not important. Three per cent are unsure.
- More than one in two Ontarians say it is important to consider the need for childcare in order to reopen the economy when thinking of a return to in-person instruction in schools Just over half of Ontarians say it is important (53%; 31% somewhat important) to consider the need for childcare in order to re-open the economy when thinking of a return to in-person instruction in schools, while just over one in ten say this is somewhat not important (six per cent) or not important (four per cent). Five per cent are unsure.

More than three in four Ontarians say it is important to consider the advice of healthcare professionals when thinking of a return to in-person instruction in schools



Leading Education's Advocates



- Three in four Ontarians say it is important to consider the educational needs of children when thinking of a return to in-person instruction in schools A majority of Ontarians say it is important (75%; 20% somewhat important) to consider the educational needs of children when thinking of a return to in-person instruction in schools, while two per cent say this is somewhat not important and one per cent say this is not important. Three per cent are unsure. Residents of Northern Ontario are more likely to say this is important (87%) than residents of the GTA (69%). Ontarians with two or more children in the public school system are more likely to say this is important (82%) than those with one child in the system (69%).
- Over seven in ten Ontarians say it is important to consider the mental health needs of children when thinking of a return to in-person instruction in schools A majority of Ontarians say it is important (73%; 20% somewhat important) to consider the mental health needs of children when thinking of a return to in-person instruction in schools, while three per cent say this is somewhat not important and one per cent say this is not important. Three per cent are unsure. Residents of Northern Ontario are more likely to say this is important (85%) than residents of the GTA (64%) and the City of Toronto (69%), and women are more likely to say this is important (78%) than men (67%).
- A majority of Ontarians say it is important to consider staff health and worker safety when thinking of a return to in-person instruction in schools Over three in four Ontarians say it is important (77%; 17% somewhat important) to consider staff health and worker safety when thinking of a return to in-person instruction in schools, while two per cent say this is somewhat not important and one per cent say this is not important. Three per cent are unsure. Women are more likely to say this is important (83%) than men (72%).
- Ontarians more often mention nothing else or health and safety of all and following health and safety protocols in terms of considerations when deciding to return to in-person instruction Asked if there is anything else that should be considered when deciding about a return to in-person instruction in schools, Ontarians more often mention nothing else (24%), followed by health and safety of all/following health and safety protocols (17%), class size/reduce number of children per class/social distancing (10%), and up to date cases of COVID-19 infections/risk of second wave (five per cent).

NANOS RESEARCH





Leading Education's Advocates

Ontarians have a stronger intensity of support for more funding for those students with special education needs, for additional caretaking and cleaning supplies and for those students who are considered marginalized and/or need help

Support for funding

- One in three Ontarians would support more funding for transportation to allow for more school busses One third of Ontarians would support (34%; 34% somewhat support) more funding for transportation to allow for more school busses, while over two in ten would somewhat not support (13%) or not support this (10%). Nine per cent are unsure. Residents of Central Ontario are more likely to support this (43%) than residents of the GTA (27%).
- Just over one in two Ontarians would support more funding for additional caretaking and cleaning supplies Over half of Ontarians would support (53%; 33% somewhat support) more funding for additional caretaking and cleaning supplies, while one in ten would somewhat not support (seven per cent) or not support this (three per cent). Five per cent are unsure. Residents of Northern Ontario are more likely to support this (60%) than residents of the City of Toronto (49%) and the GTA (45%), and women are more likely to support this (59%) than men (45%).
- One in two Ontarians would support more funding for technology including devices and equipment for students and teachers One half of Ontarians would support (50%; 35% somewhat support) more funding for technology, including devices for students and equipment for teachers and education workers, as well as increasing the infrastructure for those areas in the province with limited access. One in ten Ontarians would somewhat not support this (six per cent) or not support this (four per cent), and five per cent are unsure. Residents of Northern Ontario are more likely to support this (63%) than residents of the GTA (39%).
- Just over one in two Ontarians would support more funding for those students with special education needs Over half of Ontarians would support (54%; 30% somewhat support) more funding for those students with special education needs, while one in ten would somewhat not support (six per cent) or not support this (four per cent). Seven per cent are unsure. Residents of Northern Ontario are more likely to support this (64%) than residents of the GTA (47%).





Leading Education's Advocates



- Just over one in two Ontarians would support more funding for those students who are considered marginalized and/or need help More than one half of Ontarians would support (53%; 32% somewhat support) more funding for those students who are considered marginalized and/or need help to catch up due to the learning gap created by the pandemic, while under one in ten would somewhat not support (five per cent) or not support this (four per cent). Six per cent are unsure. Residents of Northern Ontario are more likely to support this (64%) than residents of the GTA (42%).
- Over four in ten Ontarians would support more online learning professional development for teachers More than four in ten Ontarians would support (44%; 35% somewhat support) more online learning professional development for teachers, while over one in ten would somewhat not support (seven per cent) or not support this (seven per cent). Seven per cent are unsure.
- Just over four in ten Ontarians would support more funding for increased online course options for secondary school students More than four in ten Ontarians would support (42%; 37% somewhat support) more funding for increased online course options for secondary school students, while under two in ten would somewhat not support (eight per cent) or not support this (seven per cent). Six per cent are unsure.
- Just under four in ten Ontarians would support more funding to allow boards to be creative in their learning environment Close to four in ten Ontarians would support (39%; 38% somewhat support) more funding to allow boards to be creative in their learning environments, i.e. outside settings, while under two in ten would somewhat not support (nine per cent) or not support this (six per cent). Eight per cent are unsure. Residents of Northern Ontario are more likely to support this (52%) than residents of the GTA (31%).
- Over half of Ontarians are concerned about the pandemic's effects on students' mental health More than one in two Ontarians are concerned (54%; 32% somewhat concerned) about the pandemic's effects on students' mental health, while over one in ten are somewhat not concerned (nine per cent) or not concerned (three per cent). Three per cent are unsure. Women are more likely to be concerned (60%) about this than men (46%).



Leading Education's Advocates



Ontarians are almost twice as likely to say spending money on public education is a more important spending priority for the government than

eliminating the

deficit

- Four in ten Ontarians are concerned about the pandemic's effects on teachers' and education workers' mental health Four in ten Ontarians are concerned (40%; 36% somewhat concerned) about the pandemic's effects on teachers' and education workers' mental health, while over two in ten are somewhat not concerned (13%) or not concerned (nine per cent). Three per cent are unsure. Women are more likely to be concerned (45%) about this than men (34%).
- Ontarians are nearly two times more likely to say spending money on public education is a more important spending priority for the government than eliminating the deficit Fifty-one per cent of Ontarians say spending money on public education is a more important spending priority for the government, while 27 per cent say eliminating the deficit and paying down the debt is more important. Twenty-two per cent are unsure.

Nanos conducted a representative online survey of 2019 Ontarians, from June 23rd to 28th, 2020, drawn from a non-probability panel. The results were statistically checked and weighted by age and gender using the latest Census information and the sample is geographically stratified to be representative of Canada.

The research was commissioned by Ontario Public School Boards' Association and was conducted by Nanos Research.

Opening schools in September



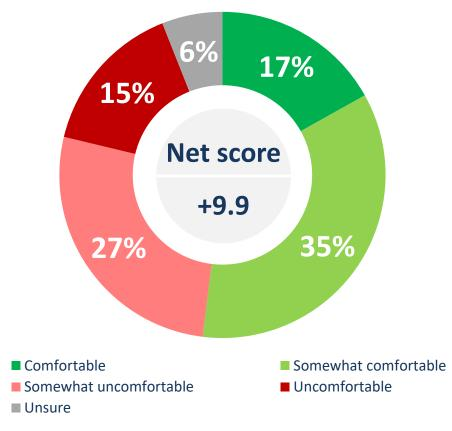


Comfort level with schools reopening in September





Leading Education's Advocates



^{*}Weighted to the true population proportion.

QUESTION – If upon the advice of the Chief Medical Officer of health, the government decides to re-open schools in September, how comfortable would you be with students, staff and education workers returning to the school environment?

	Comfortable/ somewhat comfortable
Northern Ontario (n=278)	57.3%
Eastern Ontario (n=290)	49.0%
Golden Horseshoe West (n=293)	55.1%
GTA (n=291)	52.4%
Southwestern Ontario (n=287)	57.8%
City of Toronto (n=289)	44.5%
Central Ontario (n=291)	55.4%
Male (n=978)	57.9 %
Female (n=1030)	46.5%
18 to 29 (n=390)	52.6%
30 to 39 (n=463)	53.7%
40 to 49 (n=292)	56.2%
50 to 59 (n=358)	50.3%
60 plus (n=516)	49.1%
No kids in public school system (n=1298)	51.0%
One kid in public school system (n=426)	53.1%
Two or more kids in public school system (n=257)	52.5%
Urban (n=1759)	52.0%
Rural (n=260)	51.3%

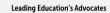
^{*}Charts may not add up to 100 due to rounding.

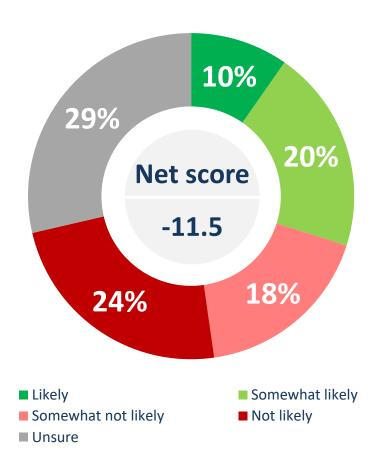
Likelihood of keeping children home from school in September





Not likely/





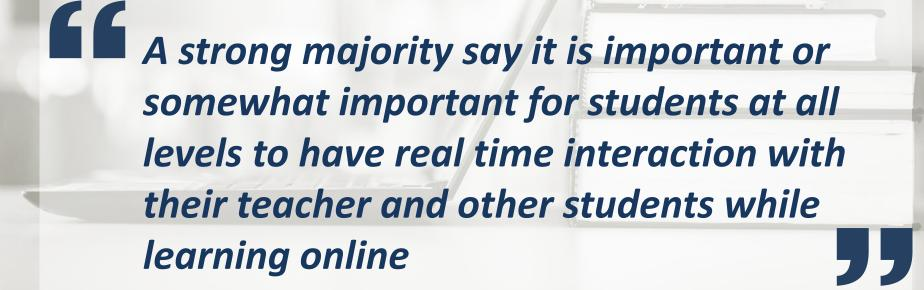
 $[\]ensuremath{^{*}\text{Weighted}}$ to the true population proportion.

QUESTION – Are you likely, somewhat likely, somewhat not likely or not likely to keep your child home from school this coming September?

	Not likely/ somewhat not likely
Northern Ontario (n=278)	44.9%
Eastern Ontario (n=290)	43.8%
Golden Horseshoe West (n=293)	46.2%
GTA (n=291)	37.1%
Southwestern Ontario (n=287)	49.4%
City of Toronto (n=289)	35.9%
Central Ontario (n=291)	42.2%
Male (n=978)	45.5%
Female (n=1030)	37.9%
18 to 29 (n=390)	38.1%
30 to 39 (n=463)	37.3%
40 to 49 (n=292)	45.9%
50 to 59 (n=358)	43.6%
60 plus (n=516)	42.1%
No kids in public school system (n=1298)	41.2%
One kid in public school system (n=426)	39.0%
Two or more kids in public school system (n=257)	39.0% 44.6% 40.8%
Urban (n=1759)	40.8%
Rural (n=260)	47.9%

^{*}Charts may not add up to 100 due to rounding.



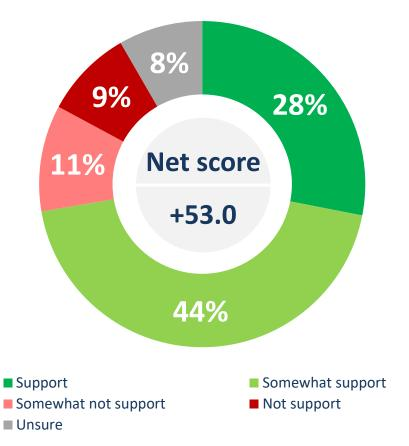


Support for mixed model of education delivery



MANOS

Leading Education's Advocates



^{*}Weighted to the true population proportion.

QUESTION – Would you support, somewhat support, somewhat oppose or oppose a mixed model of education delivery in which a portion of the student's education is delivered in-person and a portion delivered online?

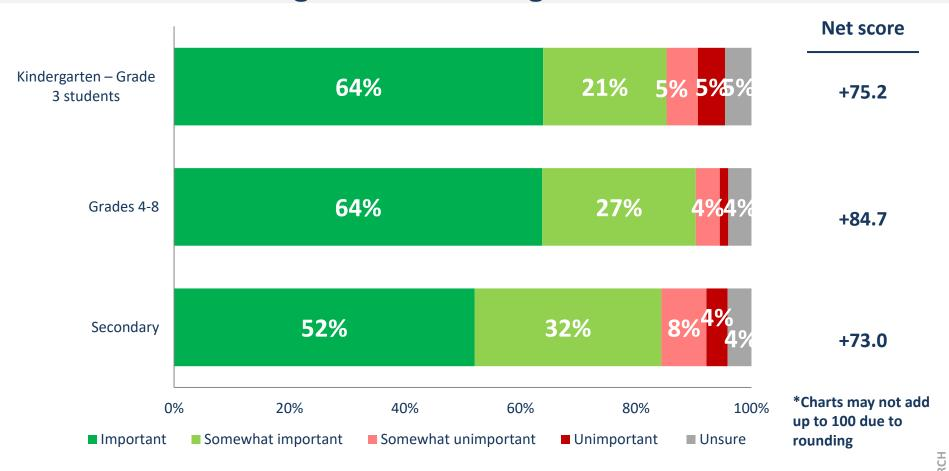
	support
Northern Ontario (n=278)	71.7%
Eastern Ontario (n=290)	71.2%
Golden Horseshoe West (n=293)	74.3%
GTA (n=291)	79.0%
Southwestern Ontario (n=287)	67.5%
City of Toronto (n=289)	70.7%
Central Ontario (n=291)	66.0%
Male (n=978)	73.7%
Female (n=1030)	71.1%
18 to 29 (n=390)	76.2%
30 to 39 (n=463)	71.5%
40 to 49 (n=292)	72.2%
50 to 59 (n=358)	71.4%
60 plus (n=516)	70.7%
No kids in public school system (n=1298)	71.3%
One kid in public school system (n=426)	76.3%
Two or more kids in public school system (n=257)	71.5%
Urban (n=1759)	73.2%
Rural (n=260)	64.3%

^{*}Charts may not add up to 100 due to rounding.

Importance of having live interactions during online learning







QUESTION – When undertaking online learning, is it important, somewhat important, somewhat not important or not important for students of each of the following types to also have real-time / live interaction with their teacher and other students?

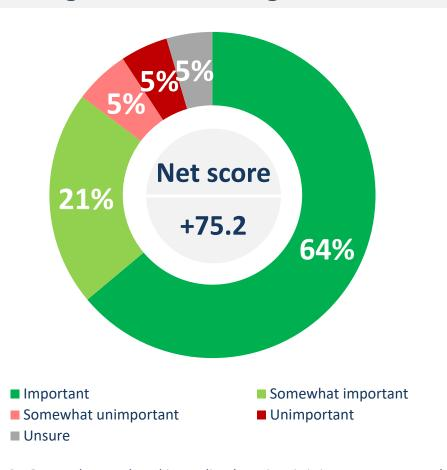
Importance of having live interactions during online learning – Grade 3 and under





Important/





QUESTION – When undertaking online learning, is it important, somewhat important, somewhat not important or not important for students of each of the following types to also have real-time / live interaction with their teacher and other students?

Kindergarten - Grade 3 students

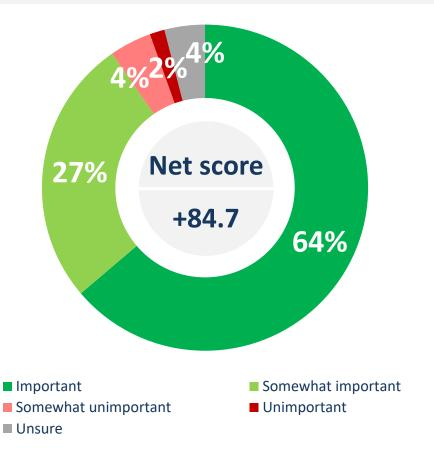
	Important/ somewhat important
Northern Ontario (n=278)	86.8%
Eastern Ontario (n=290)	85.2%
Golden Horseshoe West (n=293)	85.4%
GTA (n=291)	83.7%
Southwestern Ontario (n=287)	89.5%
City of Toronto (n=289)	82.9%
Central Ontario (n=291)	87.9%
Male (n=978)	85.8%
Female (n=1030)	84.7%
18 to 29 (n=390)	82.4%
30 to 39 (n=463)	84.6%
40 to 49 (n=292)	84.6%
50 to 59 (n=358)	84.4%
60 plus (n=516)	88.7%
No kids in public school system (n=1298)	85.5%
One kid in public school system (n=426)	85.3%
Two or more kids in public school system (n=257)	84.6%
Urban (n=1759)	85.0%
Rural (n=260)	88.4%

Importance of having live interactions during online learning – Grade 4-8









QUESTION – When undertaking online learning, is it important, somewhat important, somewhat not important or not important for students of each of the following types to also have real-time / live interaction with their teacher and other students?

Grades 4-8

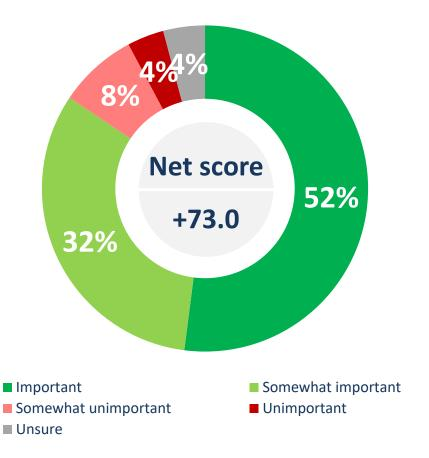
	Important/ somewhat important
Northern Ontario (n=278)	92.7%
Eastern Ontario (n=290)	90.9%
Golden Horseshoe West (n=293)	90.6%
GTA (n=291)	91.3%
Southwestern Ontario (n=287)	93.1%
City of Toronto (n=289)	86.7%
Central Ontario (n=291)	90.8%
Male (n=978)	90.0%
Female (n=1030)	90.7%
18 to 29 (n=390)	87.8%
30 to 39 (n=463)	91.0%
40 to 49 (n=292)	91.1%
50 to 59 (n=358)	87.6%
60 plus (n=516)	93.2%
No kids in public school system (n=1298)	90.0%
One kid in public school system (n=426)	90.9%
Two or more kids in public school system (n=257)	91.1%
Urban (n=1759)	90.9% 91.1% 90.2%
Rural (n=260)	91.9%

Importance of having live interactions during online learning – Secondary









QUESTION – When undertaking online learning, is it important, somewhat important, somewhat not important or not important for students of each of the following types to also have real-time / live interaction with their teacher and other students?

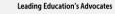
Second	dary
--------	------

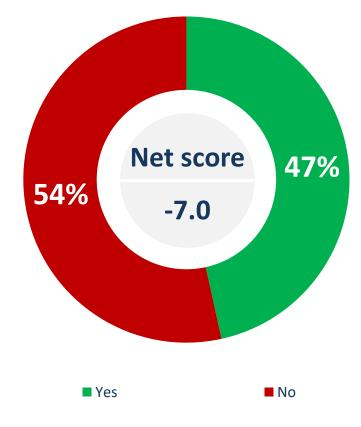
	Important/ somewhat important
Northern Ontario (n=278)	85.7%
Eastern Ontario (n=290)	83.1%
Golden Horseshoe West (n=293)	85.1%
GTA (n=291)	81.9%
Southwestern Ontario (n=287)	87.3%
City of Toronto (n=289)	83.3%
Central Ontario (n=291)	88.0%
Male (n=978)	83.3%
Female (n=1030)	85.4%
18 to 29 (n=390)	81.1%
30 to 39 (n=463)	83.1%
40 to 49 (n=292)	87.7%
50 to 59 (n=358)	83.5%
60 plus (n=516)	86.0%
No kids in public school system (n=1298)	82.8%
One kid in public school system (n=426)	88.0%
Two or more kids in public school system (n=257)	88.0% 87.5% 84.1%
Urban (n=1759)	84.1%
Rural (n=260)	87.6%

Household experience with online learning









^{*}Weighted to the true population proportion.

QUESTION – During the current school year, did your household have any experience with online learning?

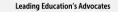
	Yes	No
Northern Ontario (n=278)	38.5%	61.5%
Eastern Ontario (n=290)	42.1%	57.9%
Golden Horseshoe West (n=293)	44.1%	55.9%
GTA (n=291)	53.2%	46.8%
Southwestern Ontario (n=287)	45.6%	54.4%
City of Toronto (n=289)	46.9%	53.1%
Central Ontario (n=291)	44.9%	55.1%
Male (n=978)	47.1%	52.9%
Female (n=1030)	45.9%	54.1%
18 to 29 (n=390)	63.7%	36.3%
30 to 39 (n=463)	51.2%	48.8%
40 to 49 (n=292)	61.6%	38.4%
50 to 59 (n=358)	45.7%	54.3%
60 plus (n=516)	23.4%	76.6%
No kids in public school system (n=1298)	26.1%	73.9%
One kid in public school system (n=426)	79.7%	20.3%
Two or more kids in public school system (n=257)	91.2%	8.8%
Urban (n=1759)	47.2%	52.8%
Rural (n=260)	40.4%	59.6%

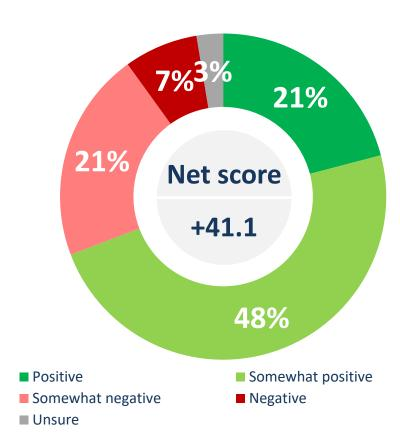
^{*}Charts may not add up to 100 due to rounding.

Experience with online learning



MANOS





^{*}Weighted to the true population proportion.

QUESTION – [IF HOUSEHOLD HAS HAD EXPERIENCE WITH ONLINE LEARNING] Was the online learning experience positive, somewhat positive, somewhat negative or negative?

	Positive/ somewhat positive
Northern Ontario (n=121)	72.4%
Eastern Ontario (n=118)	70.1%
Golden Horseshoe West (n=121)	67.8%
GTA (n=169)	77.6%
Southwestern Ontario (n=140)	62.7%
City of Toronto (n=141)	62.9%
Central Ontario (n=126)	67.9%
Male (n=423)	70.3%
Female (n=507)	68.9%
18 to 29 (n=248)	67.3%
30 to 39 (n=249)	67.6%
40 to 49 (n=177)	66.8%
50 to 59 (n=157)	72.6%
60 plus (n=105)	74.2%
No kids in public school system (n=335)	70.2%
One kid in public school system (n=343)	70.8%
Two or more kids in public school system (n=233)	70.8% 64.1% 69.7%
Urban (n=827)	69.7%
Rural (n=109)	63.2%

^{*}Charts may not add up to 100 due to rounding.

NANOS RESEARCH

Improving online experiences



Top mentions	Frequency (n=839)
Direct interaction with teachers/one-on-one time	15.6%
Have more live classes/meetings/interactions with peers	12.7%
Better Internet connection/better technology/platform	10.9%
Nothing	10.0%
More resources for parents and students/instructions on what to do	8.8%
More structured/organized	7.3%
More preparation from teachers and boards	5.0%

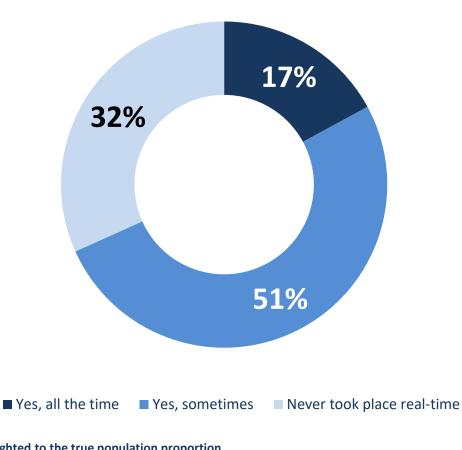
QUESTION – [IF HOUSEHOLD HAS HAD EXPERIENCE WITH ONLINE LEARNING] What would have made the online learning experience better? [OPEN]

Online learning taking place in realtime with other students









*Weighted to the true	population	proportion.
-----------------------	------------	-------------

^{*}Charts may not add up to 100 due to rounding.

QUESTION – [IF HOUSEHOLD HAS HAD EXPERIENCE WITH ONLINE LEARNING] Did the online learning take place live in real-time with other students?

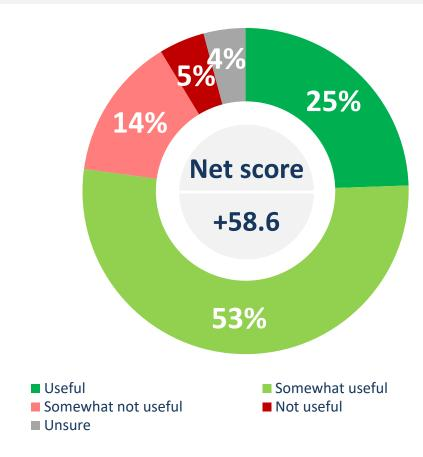
	Yes, sometimes
Northern Ontario (n=121)	44.7%
Eastern Ontario (n=118)	57.2%
Golden Horseshoe West (n=121)	51.3%
GTA (n=168)	52.4 %
Southwestern Ontario (n=138)	40.2%
City of Toronto (n=142)	52.2%
Central Ontario (n=126)	51.1%
Male (n=424)	47.5%
Female (n=504)	54.9%
18 to 29 (n=249)	51.8%
30 to 39 (n=248)	44.6%
40 to 49 (n=175)	51.7%
50 to 59 (n=157)	53.9%
60 plus (n=105)	53.7%
No kids in public school system (n=335)	48.9%
One kid in public school system (n=343)	48.0%
Two or more kids in public school system (n=233)	59.9%
Urban (n=825)	51.8%
Rural (n=109)	44.3%

Usefulness of online experience



MANOS

Leading Education's Advocates



^{*}Weighted to the true population proportion.

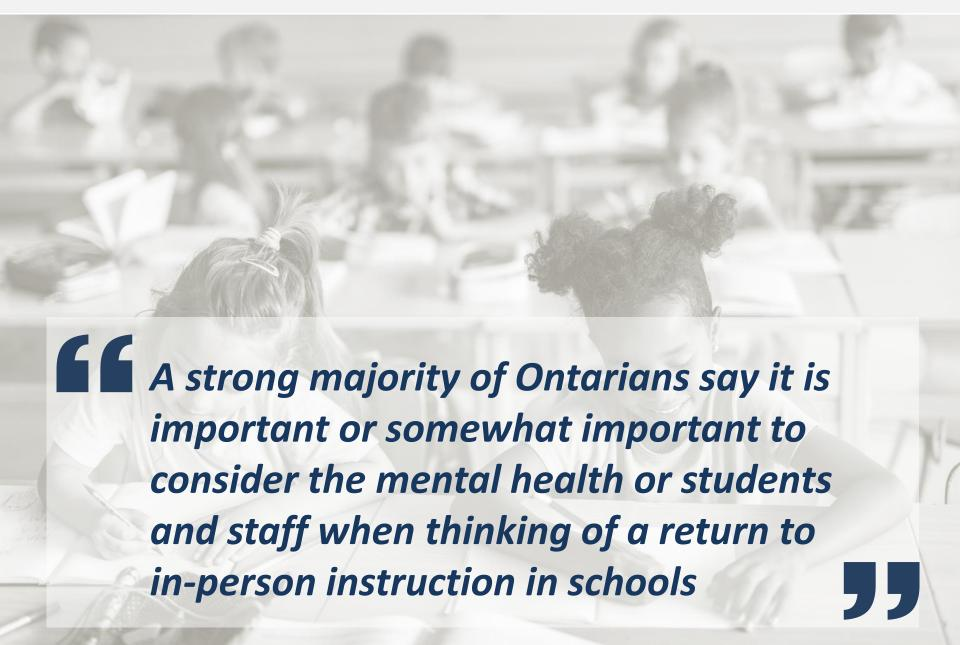
QUESTION – [IF HOUSEHOLD HAS HAD EXPERIENCE WITH ONLINE LEARNING] Was the real-time online experience with other students useful, somewhat useful, somewhat not useful or not useful?

	Useful/ somewhat useful
Northern Ontario (n=73)	75.6%
Eastern Ontario (n=78)	67.4%
Golden Horseshoe West (n=76)	79.1%
GTA (n=124)	86.3%
Southwestern Ontario (n=66)	66.8%
City of Toronto (n=112)	75.1%
Central Ontario (n=84)	74.4%
Male (n=276)	77.6%
Female (n=333)	76.8%
18 to 29 (n=173)	71.0%
30 to 39 (n=163)	76.2%
40 to 49 (n=107)	78.1%
50 to 59 (n=105)	88.6%
60 plus (n=65)	74.2%
No kids in public school system (n=216)	72.3%
One kid in public school system (n=230)	81.8%
Two or more kids in public school system (n=149)	75.9%
Urban (n=556)	78.4%
Rural (n=57)	58.8%

^{*}Charts may not add up to 100 due to rounding.

Returning to in-person schooling



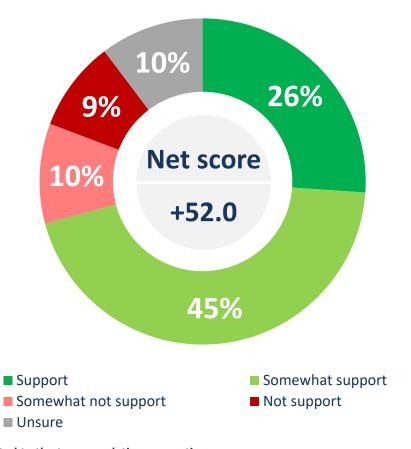


Support for restarting schools parttime



MANOS





^{*}Weighted to the true population proportion.

QUESTION – Would you support, somewhat support, somewhat oppose or oppose restarting schools by having students attend in-person parttime, in addition to online learning?

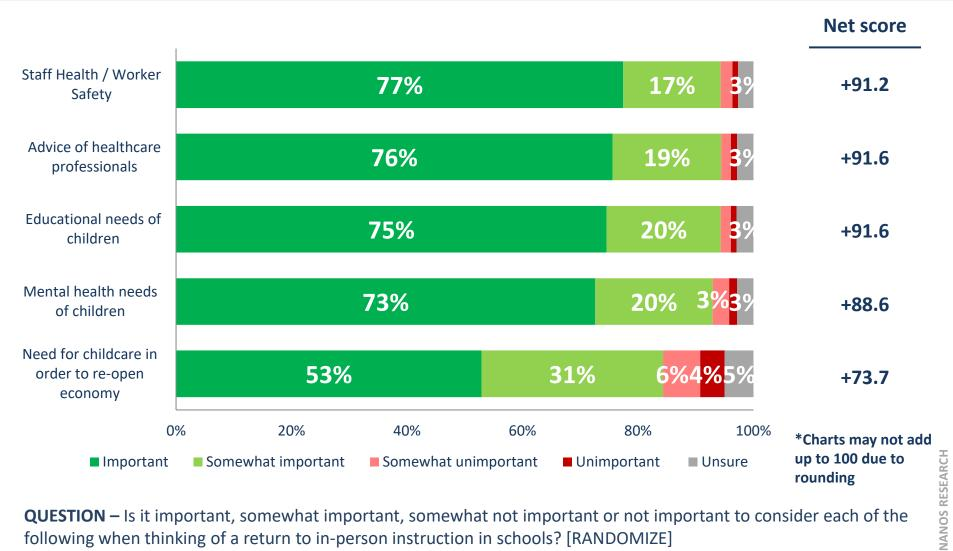
	Support/ somewhat support
Northern Ontario (n=278)	71.3%
Eastern Ontario (n=290)	71.9%
Golden Horseshoe West (n=293)	76.3%
GTA (n=291)	72.3%
Southwestern Ontario (n=287)	70.1%
City of Toronto (n=289)	66.0%
Central Ontario (n=291)	68.1%
Male (n=978)	73.3%
Female (n=1030)	68.7%
18 to 29 (n=390)	73.3%
30 to 39 (n=463)	71.6%
40 to 49 (n=292)	69.9%
50 to 59 (n=358)	71.7%
60 plus (n=516)	68.7%
No kids in public school system (n=1298)	69.9% _±
One kid in public school system (n=426)	72.7% 73.4% 70.5% 74.2%
Two or more kids in public school system (n=257)	73.4%
Urban (n=1759)	70.5% So
Rural (n=260)	74.2%

^{*}Charts may not add up to 100 due to rounding.

Importance of considerations when returning to school





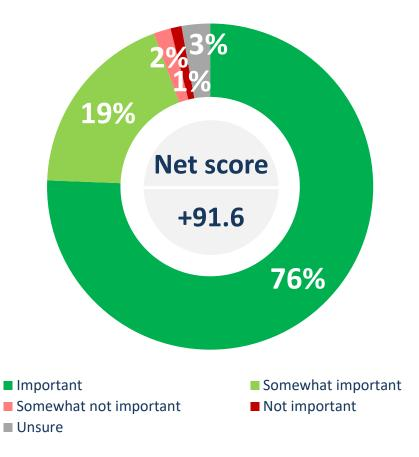


QUESTION – Is it important, somewhat important, somewhat not important or not important to consider each of the following when thinking of a return to in-person instruction in schools? [RANDOMIZE]

Importance of healthcare professional advice







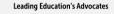
QUESTION – Is it important, somewhat important, somewhat not important or not important to consider each of the following when thinking of a return to in-person instruction in schools? [RANDOMIZE] Advice of healthcare professionals

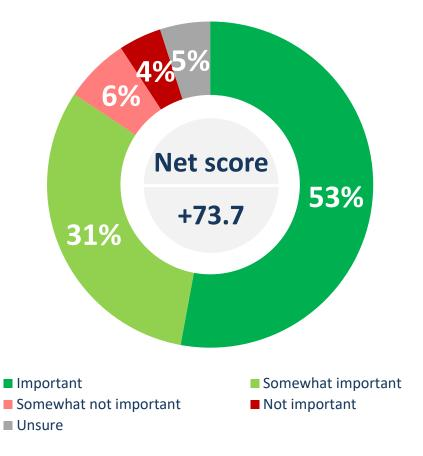
	Important/ somewhat important
Northern Ontario (n=278)	96.0%
Eastern Ontario (n=290)	90.9%
Golden Horseshoe West (n=293)	93.5%
GTA (n=291)	96.5%
Southwestern Ontario (n=287)	92.9%
City of Toronto (n=289)	94.7%
Central Ontario (n=291)	95.8%
Male (n=978)	94.2%
Female (n=1030)	94.7%
18 to 29 (n=390)	92.5%
30 to 39 (n=463)	95.4%
40 to 49 (n=292)	94.0%
50 to 59 (n=358)	94.5%
60 plus (n=516)	95.3%
No kids in public school system (n=1298)	94.0%
One kid in public school system (n=426)	94.9% 95.2%
Two or more kids in public school system (n=257)	95.2%
Urban (n=1759)	94.5%
Rural (n=260)	93.0%

Importance of need for childcare to re-open the economy









QUESTION – Is it important, somewhat important, somewhat not important or not important to consider each of the following when thinking of a return to in-person instruction in schools? [RANDOMIZE] **Need for childcare in order to re-open economy**

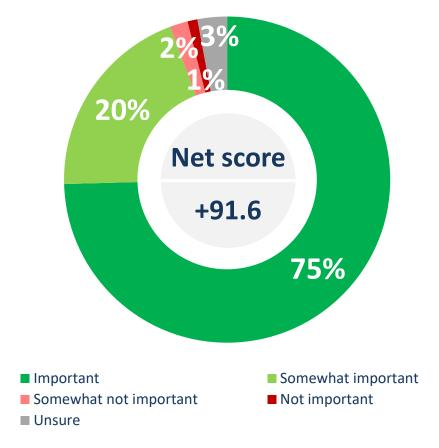
	Important/ somewhat important
Northern Ontario (n=278)	86.6%
Eastern Ontario (n=290)	84.0%
Golden Horseshoe West (n=293)	83.7%
GTA (n=291)	86.6%
Southwestern Ontario (n=287)	86.5%
City of Toronto (n=289)	82.4%
Central Ontario (n=291)	82.5%
Male (n=978)	83.6%
Female (n=1030)	85.3%
18 to 29 (n=390)	82.3%
30 to 39 (n=463)	84.1%
40 to 49 (n=292)	85.9%
50 to 59 (n=358)	81.5%
60 plus (n=516)	86.9%
No kids in public school system (n=1298)	83.9%
One kid in public school system (n=426)	85.2%
Two or more kids in public school system (n=257)	85.2% 85.1% 84.7%
Urban (n=1759)	84.7%
Rural (n=260)	80.7%

Importance of children's educational needs



m NANOS

Leading Education's Advocates




QUESTION – Is it important, somewhat important, somewhat not important or not important to consider each of the following when thinking of a return to in-person instruction in schools? [RANDOMIZE] **Educational needs of children**

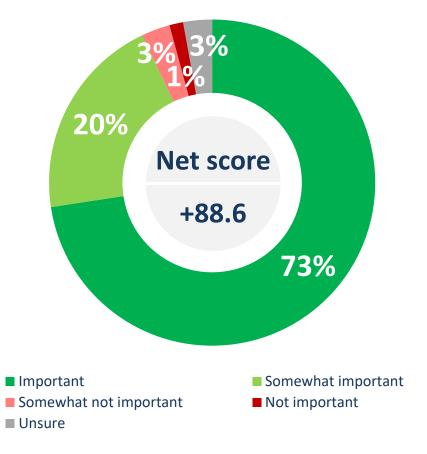
	Important/ somewhat important
Northern Ontario (n=278)	96.9%
Eastern Ontario (n=290)	92.8%
Golden Horseshoe West (n=293)	94.4%
GTA (n=291)	94.9%
Southwestern Ontario (n=287)	94.5%
City of Toronto (n=289)	93.8%
Central Ontario (n=291)	94.8%
Male (n=978)	93.0%
Female (n=1030)	95.5%
18 to 29 (n=390)	92.3%
30 to 39 (n=463)	95.3%
40 to 49 (n=292)	94.0%
50 to 59 (n=358)	92.5%
60 plus (n=516)	96.6%
No kids in public school system (n=1298)	94.1%
One kid in public school system (n=426)	94.9%
Two or more kids in public school system (n=257)	94.9% 94.3% 94.5%
Urban (n=1759)	94.5%
Rural (n=260)	93.1%

Importance of children's mental health needs









QUESTION – Is it important, somewhat important, somewhat not important or not important to consider each of the following when thinking of a return to in-person instruction in schools? [RANDOMIZE] **Mental health needs of children**

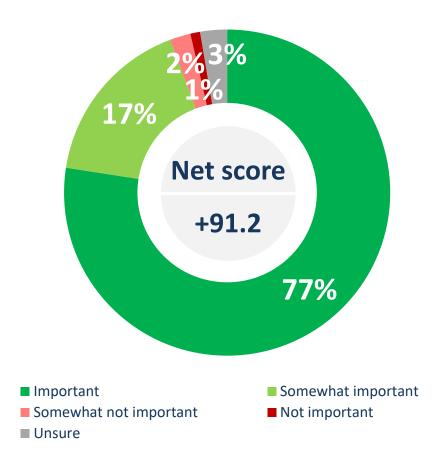
	Important/ somewhat important
Northern Ontario (n=278)	98.2%
Eastern Ontario (n=290)	91.8%
Golden Horseshoe West (n=293)	92.5%
GTA (n=291)	93.4%
Southwestern Ontario (n=287)	94.1%
City of Toronto (n=289)	90.6%
Central Ontario (n=291)	95.0%
Male (n=978)	92.2%
Female (n=1030)	93.5%
18 to 29 (n=390)	92.3%
30 to 39 (n=463)	93.0%
40 to 49 (n=292)	92.4%
50 to 59 (n=358)	92.0%
60 plus (n=516)	94.4%
No kids in public school system (n=1298)	92.8%
One kid in public school system (n=426)	93.9%
Two or more kids in public school system (n=257)	93.9% 91.5% 92.9%
Urban (n=1759)	92.9%
Rural (n=260)	92.9%

Importance of staff health and safety



m NANOS

Leading Education's Advocates



QUESTION – Is it important, somewhat important, somewhat not important or not important to consider each of the following when thinking of a return to in-person instruction in schools? [RANDOMIZE] **Staff Health / Worker Safety**

	Important/ somewhat important
Northern Ontario (n=278)	96.2%
Eastern Ontario (n=290)	93.5%
Golden Horseshoe West (n=293)	92.7%
GTA (n=291)	96.2%
Southwestern Ontario (n=287)	94.8%
City of Toronto (n=289)	93.5%
Central Ontario (n=291)	94.5%
Male (n=978)	92.6%
Female (n=1030)	96.0%
18 to 29 (n=390)	94.8%
30 to 39 (n=463)	94.7%
40 to 49 (n=292)	89.9%
50 to 59 (n=358)	93.6%
60 plus (n=516)	96.9%
No kids in public school system (n=1298)	94.0%
One kid in public school system (n=426)	95.3%
Two or more kids in public school system (n=257)	95.3% 93.9% 94.4%
Urban (n=1759)	94.4%
Rural (n=260)	93.9%

NANOS RESEARCH

Considerations when returning to in-person schooling





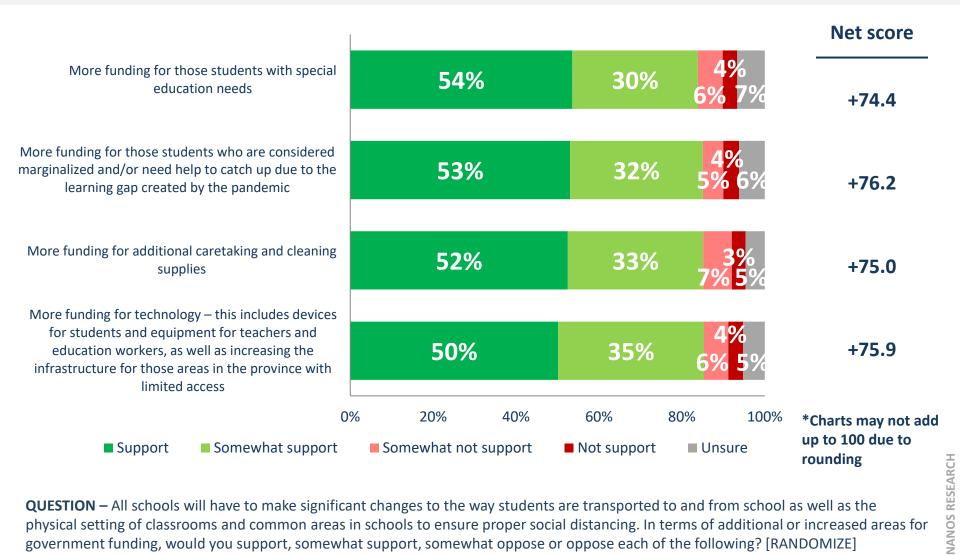
Frequency (n=1140)

	(33 == 35)
Nothing else	24.0%
Health and safety of all/Following health and safety protocols	17.1%
Class size/reduce number of children per class/social distancing	10.1%
Up to date cases of COVID-19 infections/risk of second wave	5.1%
Children's social and educational needs	4.6%
Review curriculum/flexible school hours/online learning options	4.3%
Thoughtful planning/case by case basis	3.3%

QUESTION – Is there anything else that should be considered when deciding about a return to in-person instruction in schools? [OPEN]



Ontarians are nearly two times more likely to say spending money on public education is a more important spending priority for the government than eliminating the deficit

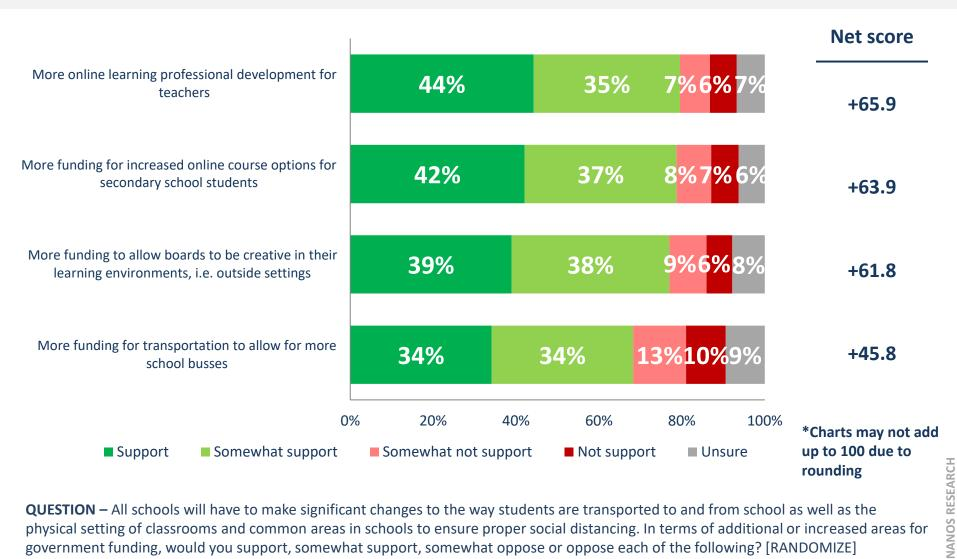


QUESTION – All schools will have to make significant changes to the way students are transported to and from school as well as the physical setting of classrooms and common areas in schools to ensure proper social distancing. In terms of additional or increased areas for government funding, would you support, somewhat support, somewhat oppose or oppose each of the following? [RANDOMIZE]

Support for funding - Continued







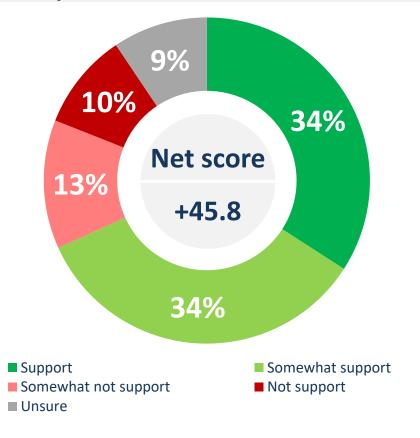
QUESTION – All schools will have to make significant changes to the way students are transported to and from school as well as the physical setting of classrooms and common areas in schools to ensure proper social distancing. In terms of additional or increased areas for government funding, would you support, somewhat support, somewhat oppose or oppose each of the following? [RANDOMIZE]

Support for increased funding for transportation



n NANOS

Leading Education's Advocates



QUESTION – All schools will have to make significant changes to the way
students are transported to and from school as well as the physical setting of
classrooms and common areas in schools to ensure proper social distancing. In
terms of additional or increased areas for government funding, would you
support, somewhat support, somewhat oppose or oppose each of the
following? [RANDOMIZE]

More funding for transportation to allow for more school busses

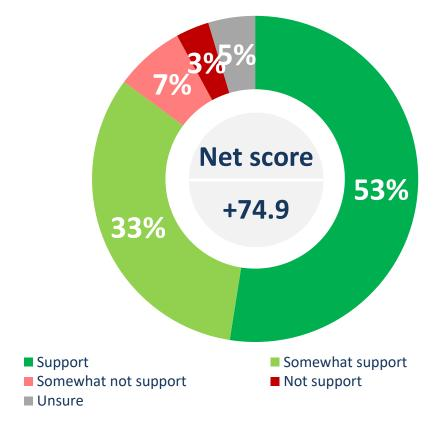
	Support/ Somewhat support	
Northern Ontario (n=278)	71.4%	
Eastern Ontario (n=290)	71.5%	
Golden Horseshoe West (n=293)	69.6%	
GTA (n=291)	61.3%	
Southwestern Ontario (n=287)	75.1%	
City of Toronto (n=289)	64.9%	
Central Ontario (n=291)	73.8%	
Male (n=978)	66.0%	
Female (n=1030)	70.4%	
18 to 29 (n=390)	68.1%	
30 to 39 (n=463)	72.1%	
40 to 49 (n=292)	72.1%	
50 to 59 (n=358)	64.8%	
60 plus (n=516)	66.1%	
No children in public school system (n=1298)	65.8%	:
One child in public school system (n=426)	72.5%	
Two or more children in public school system (n=257)	74.1%	L L
Urban (n=1759)	67.9%	0
Rural (n=260)	71.2%	(
	1	

Support for increased funding for cleaning supplies



MANOS

Leading Education's Advocates



QUESTION – All schools will have to make significant changes to the way students are transported to and from school as well as the physical setting of classrooms and common areas in schools to ensure proper social distancing. In terms of additional or increased areas for government funding, would you support, somewhat support, somewhat oppose or oppose each of the following? [RANDOMIZE] **More funding for additional caretaking and cleaning supplies**

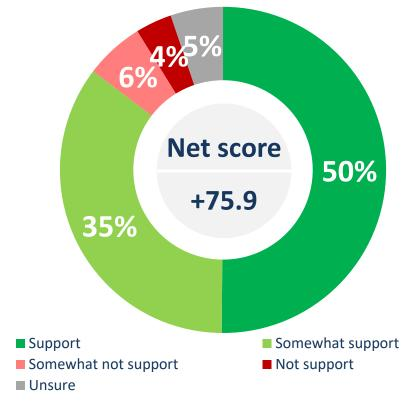
	Support/ Somewhat support
Northern Ontario (n=278)	91.8%
Eastern Ontario (n=290)	85.4%
Golden Horseshoe West (n=293)	86.7%
GTA (n=291)	84.6%
Southwestern Ontario (n=287)	84.0%
City of Toronto (n=289)	82.7%
Central Ontario (n=291)	86.8%
Male (n=978)	83.5%
Female (n=1030)	86.6%
18 to 29 (n=390)	85.1%
30 to 39 (n=463)	89.5%
40 to 49 (n=292)	88.2%
50 to 59 (n=358)	80.3%
60 plus (n=516)	84.2%
No children in public school system (n=1298)	84.0%
One child in public school system (n=426)	86.9%
Two or more children in public school system (n=257)	88.7%
Urban (n=1759)	85.8%
Rural (n=260)	79.1%

Support for increased funding for technology



MANOS

Leading Education's Advocates



QUESTION – All schools will have to make significant changes to the way students are transported to and from school as well as the physical setting of classrooms and common areas in schools to ensure proper social distancing. In terms of additional or increased areas for government funding, would you support, somewhat support, somewhat oppose or oppose each of the following? [RANDOMIZE]

More funding for technology – this includes devices for students and equipment for teachers and education workers, as well as increasing the infrastructure for those areas in the province with limited access

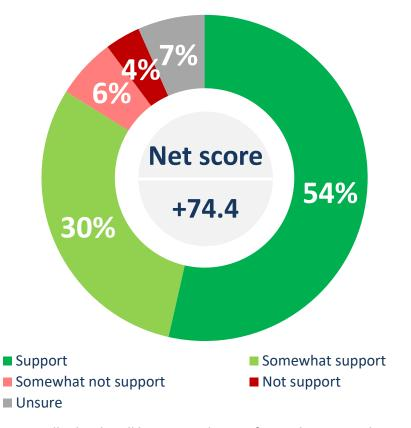
	Support/ Somewhat support
Northern Ontario (n=278)	90.5%
Eastern Ontario (n=290)	83.7%
Golden Horseshoe West (n=293)	86.3%
GTA (n=291)	87.6%
Southwestern Ontario (n=287)	83.9%
City of Toronto (n=289)	82.7%
Central Ontario (n=291)	85.8%
Male (n=978)	84.6%
Female (n=1030)	86.1%
18 to 29 (n=390)	85.4%
30 to 39 (n=463)	85.6%
40 to 49 (n=292)	85.9%
50 to 59 (n=358)	84.3%
60 plus (n=516)	85.6%
No children in public school system (n=1298)	83.7%
One child in public school system (n=426)	88.2%
Two or more children in public school system (n=257)	90.1%
Urban (n=1759)	85.9%
Rural (n=260)	80.0%
	1

Support for increased funding for students with special needs



MANOS

Leading Education's Advocates



QUESTION – All schools will have to make significant changes to the way students are transported to and from school as well as the physical setting of classrooms and common areas in schools to ensure proper social distancing. In terms of additional or increased areas for government funding, would you support, somewhat support, somewhat oppose or oppose each of the following? [RANDOMIZE]

More funding for those students with special education needs

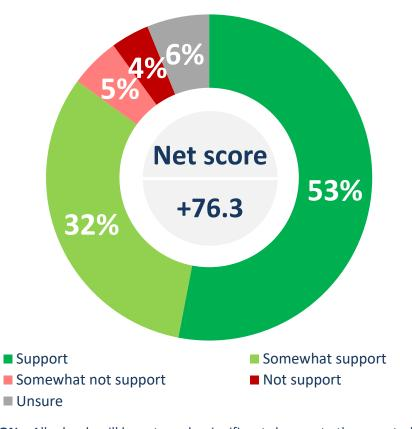
	Support/ Somewhat support
Northern Ontario (n=278)	84.8%
Eastern Ontario (n=290)	83.9%
Golden Horseshoe West (n=293)	83.0%
GTA (n=291)	83.7%
Southwestern Ontario (n=287)	84.0%
City of Toronto (n=289)	84.1%
Central Ontario (n=291)	84.7%
Male (n=978)	83.3%
Female (n=1030)	84.4%
18 to 29 (n=390)	86.3%
30 to 39 (n=463)	83.6%
40 to 49 (n=292)	85.3%
50 to 59 (n=358)	81.6%
60 plus (n=516)	82.9%
No children in public school system (n=1298)	82.3%
One child in public school system (n=426)	88.0%
Two or more children in public school system (n=257)	85.5%
Urban (n=1759)	84.1%
Rural (n=260)	81.8%
	1

Support for increased funding for marginalized students









QUESTION – All schools will have to make significant changes to the way students are transported to and from school as well as the physical setting of classrooms and common areas in schools to ensure proper social distancing. In terms of additional or increased areas for government funding, would you support, somewhat support, somewhat oppose or oppose each of the following? [RANDOMIZE]

More funding for those students who are considered marginalized and/or need help to catch up due to the learning gap created by the pandemic

	Support/ Somewhat support
Northern Ontario (n=278)	89.0%
Eastern Ontario (n=290)	83.5%
Golden Horseshoe West (n=293)	85.5%
GTA (n=291)	84.6%
Southwestern Ontario (n=287)	84.1%
City of Toronto (n=289)	84.9%
Central Ontario (n=291)	86.7%
Male (n=978)	84.7%
Female (n=1030)	85.3%
18 to 29 (n=390)	86.4%
30 to 39 (n=463)	88.2%
40 to 49 (n=292)	86.2%
50 to 59 (n=358)	79.7%
60 plus (n=516)	85.2%
No children in public school system (n=1298)	84.1%
One child in public school system (n=426)	87.6%
Two or more children in public school system (n=257)	87.1%
Urban (n=1759)	87.6% 87.1% 85.3%
Rural (n=260)	82.4%
	The same of the sa

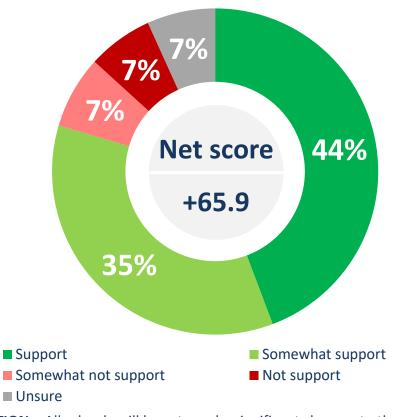
Support for online professional development of teachers





Support /





QUESTION – All schools will have to make significant changes to the way students are transported to and from school as well as the physical setting of classrooms and common areas in schools to ensure proper social distancing. In terms of additional or increased areas for government funding, would you support, somewhat support, somewhat oppose or oppose each of the following? [RANDOMIZE]

More online learning professional development for teachers

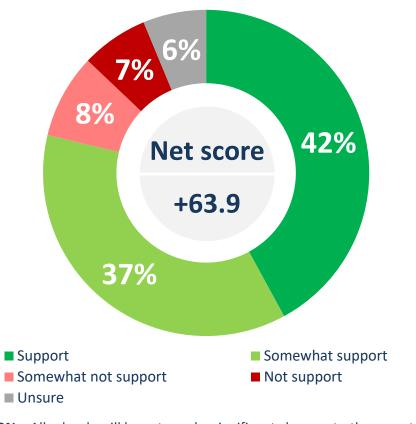
	Support/ Somewhat support
Northern Ontario (n=278)	82.3%
Eastern Ontario (n=290)	77.9%
Golden Horseshoe West (n=293)	79.0%
GTA (n=291)	81.4%
Southwestern Ontario (n=287)	75.5%
City of Toronto (n=289)	78.9%
Central Ontario (n=291)	82.2%
Male (n=978)	78.4%
Female (n=1030)	80.7%
18 to 29 (n=390)	84.0%
30 to 39 (n=463)	81.1%
40 to 49 (n=292)	80.4%
50 to 59 (n=358)	77.3%
60 plus (n=516)	76.5%
No children in public school system (n=1298)	77.7% ₌
One child in public school system (n=426)	83.3% 83.5% 83.5% 80.4% PNON WON WESEARCH
Two or more children in public school system (n=257)	83.5% S
Urban (n=1759)	80.4%
Rural (n=260)	71.1% $\stackrel{\geq}{_{\odot}}$

Support for funding for increased online courses



n NANOS





QUESTION – All schools will have to make significant changes to the way students are transported to and from school as well as the physical setting of classrooms and common areas in schools to ensure proper social distancing. In terms of additional or increased areas for government funding, would you support, somewhat support, somewhat oppose or oppose each of the following? [RANDOMIZE]

More funding for increased online course options for secondary school students

	Support/ Somewhat support
Northern Ontario (n=278)	81.7%
Eastern Ontario (n=290)	77.9%
Golden Horseshoe West (n=293)	77.1%
GTA (n=291)	80.9%
Southwestern Ontario (n=287)	78.2%
City of Toronto (n=289)	78.5%
Central Ontario (n=291)	78.1%
Male (n=978)	78.5%
Female (n=1030)	79.1%
18 to 29 (n=390)	83.1%
30 to 39 (n=463)	81.2%
40 to 49 (n=292)	79.2%
50 to 59 (n=358)	76.1%
60 plus (n=516)	75.7%
No children in public school system (n=1298)	76.2% _±
One child in public school system (n=426)	83.8% B
Two or more children in public school system (n=257)	83.8% 82.3% 879.2% NAV
Urban (n=1759)	79.2%
Rural (n=260)	74.4%

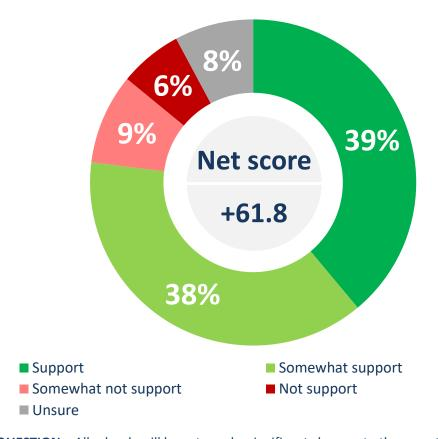
Support for funding creative learning environments





Support/

Leading Education's Advocates



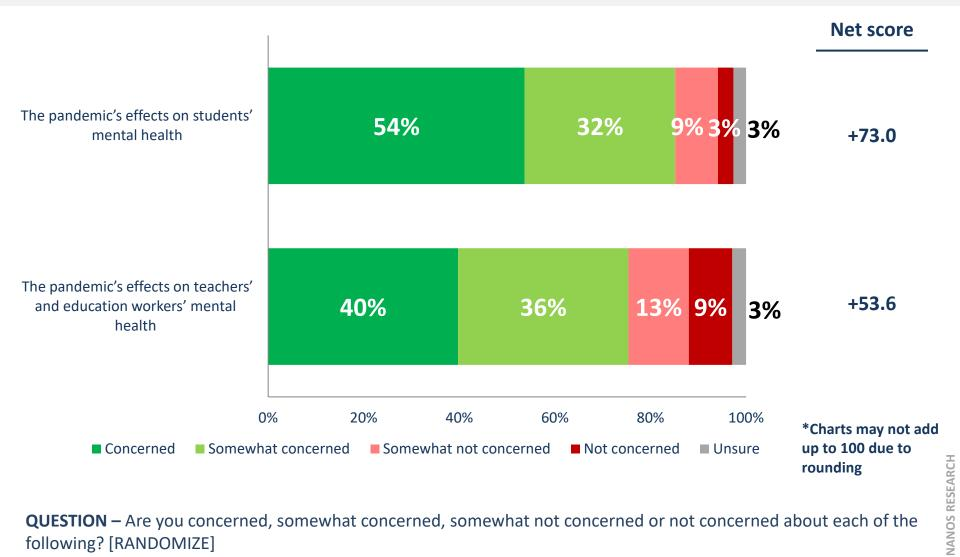
QUESTION – All schools will have to make significant changes to the way students are transported to and from school as well as the physical setting of classrooms and common areas in schools to ensure proper social distancing. In terms of additional or increased areas for government funding, would you support, somewhat support, somewhat oppose or oppose each of the following? [RANDOMIZE] **More funding to allow boards to be creative in their learning environments, i.e. outside settings**

	Support/ Somewhat support
Northern Ontario (n=278)	81.4%
Eastern Ontario (n=290)	76.4%
Golden Horseshoe West (n=293)	75.8%
GTA (n=291)	75.8%
Southwestern Ontario (n=287)	81.1%
City of Toronto (n=289)	77.2%
Central Ontario (n=291)	76.5%
Male (n=978)	76.2%
Female (n=1030)	77.7%
18 to 29 (n=390)	83.2%
30 to 39 (n=463)	82.2%
40 to 49 (n=292)	81.2%
50 to 59 (n=358)	73.9%
60 plus (n=516)	69.2%
No children in public school system (n=1298)	72.4%
One child in public school system (n=426)	85.4%
Two or more children in public school system (n=257)	86.6%
Urban (n=1759)	85.4% 85.4% 86.6% 877.4% 877.4%
Rural (n=260)	72.7%
	- / -

Concern about pandemic's effect on mental health







QUESTION – Are you concerned, somewhat concerned, somewhat not concerned or not concerned about each of the following? [RANDOMIZE]

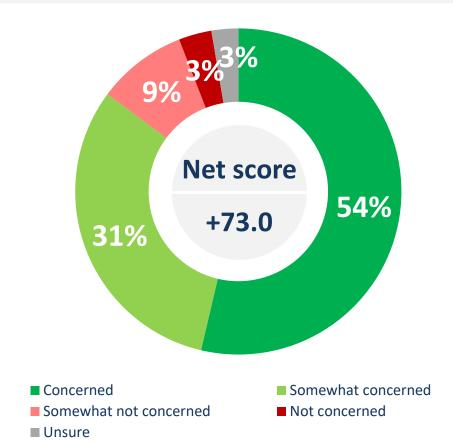
Concern about pandemic's effect on student's mental health





Concerned/

Leading Education's Advocates



QUESTION – Are you concerned, somewhat concerned, somewhat not concerned or not concerned about each of the following? [RANDOMIZE]

The pandemic's effects on students' mental health.

	somewhat concerned
Northern Ontario (n=278)	89.9%
Eastern Ontario (n=290)	86.9%
Golden Horseshoe West (n=293)	80.6%
GTA (n=291)	84.4%
Southwestern Ontario (n=287)	89.1%
City of Toronto (n=289)	86.7%
Central Ontario (n=291)	84.2%
Male (n=978)	82.0%
Female (n=1030)	87.9%
18 to 29 (n=390)	86.6%
30 to 39 (n=463)	89.1%
40 to 49 (n=292)	84.2%
50 to 59 (n=358)	83.8%
60 plus (n=516)	83.6%
No children in public school system (n=1298)	84.1%
One child in public school system (n=426)	87.3%
Two or more children in public school system (n=257)	87.4%
Urban (n=1759)	85.2%
Rural (n=260)	85.3%

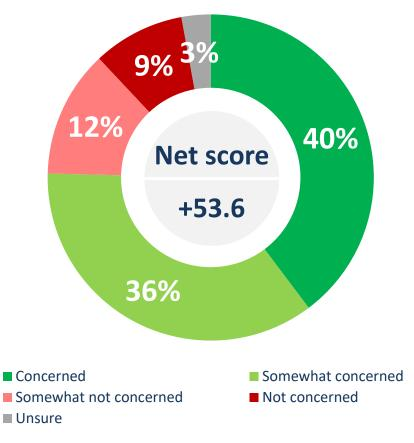
Concern about pandemic's effect on teachers' mental health





Leading Education's Advocates





QUESTION – Are you concerned, somewhat concerned, somewhat not concerned or not concerned about each of the following? [RANDOMIZE]

The pandemic's effects on teachers' and education workers' mental health.

	Concerned/ somewhat concerned
Northern Ontario (n=278)	78.5%
Eastern Ontario (n=290)	78.6%
Golden Horseshoe West (n=293)	69.4%
GTA (n=291)	74.0%
Southwestern Ontario (n=287)	78.5%
City of Toronto (n=289)	78.8%
Central Ontario (n=291)	74.0%
Male (n=978)	71.1%
Female (n=1030)	79.2%
18 to 29 (n=390)	82.5%
30 to 39 (n=463)	78.0%
40 to 49 (n=292)	70.7%
50 to 59 (n=358)	74.5%
60 plus (n=516)	72.3%
No children in public school system (n=1298)	73.4%
One child in public school system (n=426)	79.5%
Two or more children in public school system (n=257)	79.5%
Urban (n=1759)	79.5% 79.5% 75.4% 75.0%
Rural (n=260)	75.0%
	6

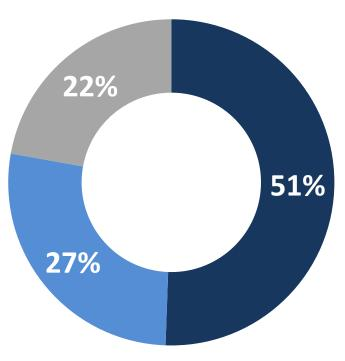
Important spending priority for the government





Leading Education's Advocates





- Spending money on public education
- Eliminating the deficit and paying down the debt
- Unsure

QUESTION – What is a more important spending priority for the government?

	public education
Northern Ontario (n=278)	57.1%
Eastern Ontario (n=290)	46.9%
Golden Horseshoe West (n=293)	56.5%
GTA (n=291)	45.0%
Southwestern Ontario (n=287)	47.1%
City of Toronto (n=289)	53.8%
Central Ontario (n=291)	52.0%
Male (n=978)	51.4%
Female (n=1030)	49.5%
18 to 29 (n=390)	47.2%
30 to 39 (n=463)	53.9%
40 to 49 (n=292)	51.6%
50 to 59 (n=358)	49.1%
60 plus (n=516)	51.4%
No children in public school system (n=1298)	45.5%
One child in public school system (n=426)	59.7%
Two or more children in public school system (n=257)	60.9%
Urban (n=1759)	50.8%
Rural (n=260)	48.0%

^{*}Weighted to the true population proportion.

^{*}Charts may not add up to 100 due to rounding.

METHODOLOGY





Leading Education's Advocates



METHODOLOGY





Nanos conducted a representative online survey of 2,019 Ontarians, from June 23rd to 28th, 2020, drawn from a non-probability panel. The results were statistically checked and weighted by age and gender using the latest Census information and the sample is geographically stratified to be representative of Canada. The sample is geographically stratified to be representative of Canada.

The research was commissioned by Ontario Public School Boards' Association and was conducted by Nanos Research.

Note: Charts may not add up to 100 due to rounding.

To follow is the regional sampling for the survey:

Region	Interviews completed	Weighted interviews
Northern Ontario	278	63
Eastern Ontario	290	266
Golden Horseshoe West	293	343
The GTA – includes Durham, Peel and York Regions	291	452
Southwestern Ontario	287	205
City of Toronto	289	408
Central Ontario	291	274
Total	2019	2011

TECHNICAL NOTE



Leading Education's Advocates

Element	Description	Element	Description
Research sponsor	Ontario Public School Boards' Association	Weighting of Data	The results were weighted by age and gender using the latest Census information (2016) and the sample is geographically stratified to ensure a distribution across all regions of Ontario.
Population and Final Sample Size	2019 Ontarians drawn from a panel		See tables for full weighting disclosure. Screening ensured potential respondents did not work in the
Source of Sample	Prodege	Screening	market research industry, in the advertising industry, in the media or a political party prior to administering the survey to
Type of Sample	Representative non-probability		ensure the integrity of the data.
Margin of Error	No margin of error applies to this research.	Excluded Demographics	Individuals younger than 18 years old; individuals without internet access could not participate.
Mode of Survey	Online survey	Stratification	By age and gender using the latest Census information (2016) and the sample is geographically stratified to be representative of
Sampling Method Base	Non-probability.		Ontario.
		Estimated Response Rate	Not applicable
Demographics (Captured)	Ontario; Men and Women; 18 years or older. Six digit postal code was used to validate geography.		Question order in the preceding report reflects the order in which they appeared in the original questionnaire.
Demographics (Other)	Age, gender, education, income	Question Content	All questions asked are contained in the report.
Field Dates	June 23 rd to 28 th , 2020		The questions in the preceding report are written exactly as they
Language of Survey	The survey was conducted in English.	Question Wording	were asked to individuals.
	Nanos Research is a member of the Canadian Research	Research/Data Collection Supplier	Nanos Research
Standards	Insights Council (CRIC) and confirms that this research fully complies with all CRIC Standards including the CRIC Public Opinion Research Standards and Disclosure Requirements. https://canadianresearchinsightscouncil.ca/standards/	Contact	Contact Nanos Research for more information or with any concerns or questions. http://www.nanos.co Telephone:(613) 234-4666 ext. 237 Email: info@nanosresearch.com.

ABOUT NANOS







As one of North America's premier market and public opinion research firms, we put strategic intelligence into the hands of decision makers. The majority of our work is for private sector and public facing organizations and ranges from market studies, managing reputation through to leveraging data intelligence. Nanos Research offers a vertically integrated full service quantitative and qualitative research practice to attain the highest standards and the greatest control over the research process. www.nanos.co

nanos dimap analytika



dimap

This international joint venture between <u>dimap</u> and <u>Nanos</u> brings together top research and data experts from North American and Europe to deliver exceptional data intelligence to clients. The team offers data intelligence services ranging from demographic and sentiment microtargeting; consumer sentiment identification and decision conversion; and, data analytics and profiling for consumer persuasion. www.nanosdimap.com


NANOS RUTHERFORD McKAY & Co.

NRM is an affiliate of Nanos Research and Rutherford McKay Associates. Our service offerings are based on decades of professional experience and extensive research and include public acceptance and engagement, communications audits, and narrative development. www.nrmpublicaffairs.com

TABULATIONS









					Please sel	ect the region ir	n which you live fro	m the list below:				Gender				Age		
			Ontario			Golden	The GTA - includes Durham, Peel											
			2020- 06	Northern Ontario	Eastern Ontario	Horseshoe West	and York Regions	Southwestern Ontario	City of Toronto	Central Ontario	Male	Female	Other	18 to 29	30 to 39	40 to 49	59 to 59	60 plus
Question 1 - If upon the advice	Total	Unwgt N	2019	278	290	293	291	287	289	291	978	1030	11	390	463	292	358	516
of the Chief Medical Officer		Wgt N	2011	63	266	343	452	205	408	274	961	1039	11	399	320	342	382	569
of health, the government	Comfortable	%	16.9	19.2	17.4	14.8	17.5	18.3	14.0	20.6	21.6	12.6		20.4	20.1	18.9	16.5	11.7
decides to re- open schools in	Somewhat comfortable	%	35.0	38.1	31.6	40.3	34.9	39.5	30.5	34.8	36.3	33.9		32.2	33.6	37.3	33.8	37.4
September, how comfortable	Somewhat uncomfortable	%	26.8	27.8	27.1	25.5	28.3	23.1	29.9	23.7	24.1	29.3		29.1	25.0	22.0	23.8	31.2
would you be with students, staff and	Uncomfortable	%	15.2	11.8	16.1	12.4	15.1	13.6	18.3	15.6	13.6	16.6		13.6	16.0	15.3	19.5	13.1
education workers returning to the school environment?	Unsure	%	6.0	3.2	7.7	7.0	4.1	5.4	7.4	5.3	4.4	7.5		4.6	5.3	6.5	6.5	6.7



					Please select	the region in w		om the list below:				Gender				Age		
						Golden	The GTA - includes Durham, Peel and		ou 6									
			Ontario 2020-06	Northern Ontario	Eastern Ontario	Horseshoe West	York Regions	Southwestern Ontario	City of Toronto	Central Ontario	Male	Female	Other	18 to 29	30 to 39	40 to 49	59 to 59	60 plus
Question 2 - Are you likely, somewhat	Total	Unwgt N	2019	278	290	293	291	287	289	291	978	1030	11	390	463	292	358	516
likely, somewhat not likely or not likely to		Wgt N	2011	63	266	343	452	205	408	274	961	1039	11	399	320	342	382	569
keep your child home from school	Likely	%	9.7	10.5	13.0	5.2	12.1	7.6	8.7	10.9	9.3	9.9		10.3	9.6	10.2	10.4	8.6
this coming September?	Somewhat likely	%	20.2	17.4	13.2	19.2	26.7	12.8	23.0	19.5	21.5	19.2		22.9	28.5	21.0	20.9	12.7
	Somewhat not likely	%	17.8	13.5	17.1	23.0	17.9	16.1	15.7	17.4	18.7	17.2		15.1	15.5	24.7	17.6	17.1
	Not likely	%	23.6	31.4	26.7	23.2	19.2	33.3	20.2	24.8	26.8	20.7		23.0	21.8	21.2	26.0	25.0
	Unsure	%	28.6	27.3	30.0	29.4	24.1	30.2	32.4	27.5	23.7	33.0		28.8	24.6	22.9	25.1	36.6



					Please select	the region in w	hich you live fr	om the list below:				Gender				Age		
			Ontario 2020-06	Northern Ontario	Eastern Ontario	Golden Horseshoe West	The GTA - includes Durham, Peel and York Regions	Southwestern Ontario	City of Toronto	Central Ontario	Male	Female	Other	18 to 29	30 to 39	40 to 49	59 to 59	60 plus
Question 3 - Would	Total	Unwgt N	2019	278	290	293	291	287	289	291	978	1030	11	390	463	292	358	516
you support, somewhat support, somewhat oppose or		Wgt N	2011	63	266	343	452	205	408	274	961	1039	11	399	320	342	382	569
oppose a mixed model of education	Support	%	28.1	32.1	26.0	27.3	31.2	25.7	27.5	27.7	27.6	28.6		30.3	26.1	25.5	30.5	27.5
delivery in which a portion of the	Somewhat support	%	44.2	39.6	45.2	47.0	47.8	41.8	43.2	38.3	46.1	42.5		45.9	45.4	46.7	40.9	43.2
student's education is delivered in-person	Somewhat not support	%	10.5	14.0	10.9	9.2	8.7	11.9	11.9	11.1	11.4	9.7		10.3	11.5	13.2	10.3	8.8
and a portion delivered online?	Not support	%	8.8	9.9	9.1	7.4	6.5	14.5	6.6	12.8	8.4	9.2		6.9	9.8	8.1	9.6	9.4
	Unsure	%	8.3	4.4	8.8	9.1	5.9	6.1	10.8	10.0	6.5	10.0		6.5	7.2	6.5	8.7	11.1



When undertaking online learning, is it important, somewhat important, somewhat not important or not important for students of each of the following types to also have real-time / live interaction with their teacher and other students? [ROTATE]

			Ontario	Northern	Please select	the region in w Golden Horseshoe	rhich you live for The GTA - includes Durham, Peel and York	rom the list below:	City of	Central		Gender		18 to	30 to	Age 40 to	59 to	60
			2020-06	Ontario	Ontario	West	Regions	Ontario	Toronto	Ontario	Male	Female	Other	29	39	49	59	plus
Question 4 - Kindergarten – Grade 3	Total	Unwgt N	2019	278	290	293	291	287	289	291	978	1030	11	390	463	292	358	516
students		Wgt N	2011	63	266	343	452	205	408	274	961	1039	11	399	320	342	382	569
	Important	%	63.9	72.1	67.2	70.3	57.8	67.6	58.6	66.0	63.6	64.0		63.1	61.1	61.0	61.4	69.5
	Somewhat important	%	21.4	14.7	18.0	15.1	25.9	21.9	24.3	21.9	22.2	20.7		19.3	23.5	23.6	23.0	19.2
	Somewhat unimportant	%	5.4	6.0	6.8	6.9	6.0	4.5	4.2	3.9	5.4	5.5		8.0	7.2	5.9	4.6	2.9
	Unimportant	%	4.7	4.0	3.5	1.8	7.2	3.1	7.3	3.0	5.2	4.2		4.8	4.6	3.8	5.0	5.0
	Unsure	%	4.6	3.1	4.4	5.8	3.2	2.9	5.7	5.2	3.5	5.5		4.7	3.5	5.7	6.0	3.3



When undertaking online learning, is it important, somewhat important, somewhat not important or not important for students of each of the following types to also have real-time / live interaction with their teacher and other students? [ROTATE]

					Please select	the region in w		rom the list below:				Gender				Age		
			Ontario 2020-06	Northern Ontario	Eastern Ontario	Golden Horseshoe West	The GTA - includes Durham, Peel and York Regions	Southwestern Ontario	City of Toronto	Central Ontario	Male	Female	Other	18 to 29	30 to 39	40 to 49	59 to 59	60 plus
Question 5 - Grades 4- 8	Total	Unwgt N	2019	278	290	293	291	287	289	291	978	1030	11	390	463	292	358	516
		Wgt N	2011	63	266	343	452	205	408	274	961	1039	11	399	320	342	382	569
	Important	%	63.8	71.9	71.0	66.9	57.5	68.1	56.9	68.3	61.9	65.3		56.9	62.0	66.6	63.9	67.8
	Somewhat important	%	26.6	20.8	19.9	23.7	33.8	25.0	29.8	22.5	28.1	25.4		30.9	29.0	24.5	23.7	25.4
	Somewhat unimportant	%	4.2	2.5	4.0	3.3	4.2	2.9	5.5	4.6	4.8	3.5		7.2	3.9	3.8	4.4	2.2
	Unimportant	%	1.5	3.2	0.8	0.9	1.9	1.1	2.3	0.8	2.1	1.0		1.0	1.6	1.3	2.9	1.0
	Unsure	%	4.0	1.6	4.3	5.1	2.6	2.8	5.6	3.8	3.1	4.9		4.1	3.5	3.9	5.1	3.6



When undertaking online learning, is it important, somewhat important, somewhat not important or not important for students of each of the following types to also have real-time / live interaction with their teacher and other students? [ROTATE]

					Please select	the region in w	,	rom the list below:				Gender				Age		
			Ontario 2020-06	Northern Ontario	Eastern Ontario	Golden Horseshoe West	The GTA - includes Durham, Peel and York Regions	Southwestern Ontario	City of Toronto	Central Ontario	Male	Female	Other	18 to 29	30 to 39	40 to 49	59 to 59	60 plus
Question 6 - Secondary	Total	Unwgt N	2019	278	290	293	291	287	289	291	978	1030	11	390	463	292	358	516
		Wgt N	2011	63	266	343	452	205	408	274	961	1039	11	399	320	342	382	569
	Important	%	52.0	58.3	54.4	51.8	47.4	52.1	50.7	58.0	50.3	53.6		46.2	52.7	52.3	55.2	53.4
	Somewhat important	%	32.4	27.4	28.7	33.3	34.5	35.2	32.6	30.0	33.0	31.8		34.9	30.4	35.4	28.3	32.6
	Somewhat unimportant	%	7.8	8.9	7.1	8.1	11.0	6.9	7.0	4.5	9.0	6.7		9.5	8.7	5.9	5.9	8.7
	Unimportant	%	3.6	3.7	5.3	1.8	3.6	2.3	4.9	3.5	4.8	2.5		5.4	4.7	2.0	5.2	1.7
	Unsure	%	4.1	1.8	4.3	5.1	3.4	3.5	4.7	4.0	2.8	5.4		4.0	3.5	4.4	5.4	3.6



					Please selec	t the region in w	hich you live fr	om the list below:				Gender				Age		
			Ontario 2020-06	Northern Ontario	Eastern Ontario	Golden Horseshoe West	The GTA - includes Durham, Peel and York Regions	Southwestern Ontario	City of Toronto	Central Ontario	Male	Female	Other	18 to 29	30 to 39	40 to 49	59 to 59	60 plus
Question 7 - During the current school	Total	Unwgt N	2019	278	290	293	291	287	289	291	978	1030	11	390	463	292	358	516
year, did your household have any		Wgt N	2011	63	266	343	452	205	408	274	961	1039	11	399	320	342	382	569
experience with online learning?	Yes	%	46.5	38.5	42.1	44.1	53.2	45.6	46.9	44.9	47.1	45.9		63.7	51.2	61.6	45.7	23.4
U	No	%	53.5	61.5	57.9	55.9	46.8	54.4	53.1	55.1	52.9	54.1		36.3	48.8	38.4	54.3	76.6

			-		Please select	the region in w		om the list below:				Gender				Age		
			Ontario 2020-06	Northern Ontario	Eastern Ontario	Golden Horseshoe West	The GTA - includes Durham, Peel and York Regions	Southwestern Ontario	City of Toronto	Central Ontario	Male	Female	Other	18 to 29	30 to 39	40 to 49	59 to 59	60 plus
Question 8 – [EXPERIENCE WITH	Total	Unwgt N	936	121	118	121	169	140	141	126	423	507	6	248	249	177	157	105
ONLINE LEARNING ONLY] Was the online		Wgt N	934	24	111	151	241	93	190	123	450	478	6	252	164	210	175	133
learning experience positive, somewhat	Positive	%	20.9	22.6	22.0	22.3	21.5	18.3	19.5	21.1	20.7	21.2		22.6	22.2	14.6	22.2	24.5
positive, somewhat negative?	Somewhat positive	%	48.3	49.8	48.1	45.5	56.1	44.4	43.4	46.8	49.6	47.7		44.7	45.4	52.2	50.4	49.7
	Somewhat negative	%	20.8	21.1	22.3	18.1	16.4	22.4	26.5	21.7	22.6	18.9		23.6	20.8	22.2	18.8	16.3
	Negative	%	7.3	4.0	6.7	11.6	2.0	12.2	8.2	8.6	5.3	9.2		6.5	9.0	7.8	6.9	6.7
	Unsure	%	2.6	2.5	1.0	2.5	4.0	2.9	2.3	1.8	1.9	3.1		2.6	2.6	3.3	1.7	2.9



				_														
				Р	lease select	the region in w	The GTA	from the list below	<i>I</i> :			Gender				Age		
			Ontario 2020-06	Northern Ontario	Eastern Ontario	Golden Horseshoe West	includes Durham, Peel and York Regions	Southwestern Ontario	City of Toronto	Central Ontario	Male	Female	Other	18 to 29	30 to 39	40 to 49	59 to 59	60 plus
Question 9 - [EXPERIENCE	Total	Unwgt N	841	105	110	108	151	127	127	113	383	453	5	210	222	168	145	96
WITH ONLINE LEARNING ONLY]		Wgt N	848	21	105	136	219	84	172	111	411	432	5	216	146	201	162	123
What would have made the online learning experience better? [OPEN]	Better Internet connection/better technology/platform	%	10.9	20.7	8.6	14.2	7.6	5.8	14.0	12.5	12.9	8.8		13.0	10.6	6.5	14.7	9.5
	Nothing	%	10.0	8.8	12.4	10.4	12.6	6.1	6.0	11.3	10.1	10.0		8.4	9.9	10.1	14.3	6.9
	More preparation from teachers and boards	%	5.0	11.5	2.3	7.4	3.5	3.0	9.3	1.1	5.3	4.8		9.5	3.5	2.3	2.9	6.1
	Smaller class sizes/meet ups in small groups	%	0.9	0.0	1.9	1.0	0.8	0.0	1.0	0.5	0.9	0.9		1.1	3.0	0.0	0.0	0.5
	More resources for parents and students/instructions on what to do	%	8.8	4.0	12.5	5.3	12.3	11.1	5.4	7.1	9.1	8.7		14.3	6.7	5.0	7.7	9.4
	More hands on learning/more interactive	%	3.4	4.0	3.1	2.7	4.0	6.5	2.0	3.0	3.3	3.5		4.3	5.0	3.8	1.7	1.5
	More time to complete tasks/more flexible	%	2.7	0.0	1.9	0.6	2.0	1.7	6.2	3.0	2.3	3.0		5.5	3.8	1.7	0.5	0.7
	Direct interaction with teachers/one-on-one time	%	15.6	7.4	13.2	16.7	15.5	18.7	15.5	16.3	15.3	16.0		10.0	9.3	22.0	14.5	23.9



			P	lease select	the region in w	•	from the list below	r:			Gender				Age		
					Golden	The GTA - includes Durham, Peel and							18				
		Ontario 2020-06	Northern Ontario	Eastern Ontario	Horseshoe West	York Regions	Southwestern Ontario	City of Toronto	Central Ontario	Male	Female	Other	to 29	30 to 39	40 to 49	59 to 59	60 plus
More structured/organized	%	7.3	6.5	10.5	4.8	9.1	8.5	4.5	7.2	6.0	8.1	Other	5.5	6.5	6.1	13.6	4.9
Have more live classes/meetings/interactions with peers	%	12.8	12.7	14.9	11.5	14.2	16.3	10.7	9.8	11.8	13.9		9.0	11.5	19.9	9.4	13.6
Rely less on parents/hard to find time to help the children	%	1.8	2.5	1.3	1.2	0.0	2.5	2.5	4.7	1.3	2.3		1.6	1.4	1.7	0.9	3.8
Really hard for children with trouble in school/young kids/they are struggling	%	2.4	2.8	3.7	0.9	0.7	4.0	4.4	1.8	2.6	2.1		0.7	2.4	3.8	2.9	2.2
Better quality work/more work/more subjects	%	4.9	3.3	3.3	11.4	2.3	6.0	4.9	3.4	5.7	4.3		5.6	4.1	5.6	6.2	2.1
More accountability/mandatory participation	%	2.3	4.9	1.8	2.6	1.2	2.5	1.3	5.6	2.2	2.4		0.8	2.0	4.2	3.6	0.6
Other	%	7.3	5.5	4.7	6.7	8.6	6.0	6.4	10.8	6.5	7.7		7.5	14.2	4.3	3.7	8.4
Unsure	%	4.1	5.3	3.9	2.6	5.7	1.4	5.9	1.7	4.7	3.5		3.2	5.9	3.0	3.3	6.0



Was the online learning experience positive, somewhat positive, somewhat negative or negative?

			Ontario 2020-06	Positive	Somewhat positive	Somewhat negative	Negative	Unsure
Question 9 - [EXPERIENCE WITH ONLINE LEARNING ONLY] What would	Total	Unwgt N	839	172	387	190	73	17
have made the online learning experience better? [OPEN]		Wgt N	846	173	405	185	64	19
	Better Internet connection/better technology/platform	%	10.9	13.4	9.9	12.2	8.6	
	Nothing	%	10.0	17.6	8.5	4.5	17.9	
	More preparation from teachers and boards	%	5.0	3.7	4.7	6.5	5.5	
	Smaller class sizes/meet ups in small groups	%	0.9	0.8	0.6	2.0	0.0	
	More resources for parents and students/instructions on what to do	%	8.8	7.0	9.7	9.3	7.0	
	More hands on learning/more interactive	%	3.4	2.2	4.8	3.0	0.2	
	More time to complete tasks/more flexible	%	2.7	2.8	3.6	1.0	2.2	
	Direct interaction with teachers/one- on-one time	%	15.6	14.1	14.8	18.0	21.9	
	More structured/organized	%	7.3	3.2	6.4	11.2	7.1	
	Have more live classes/meetings/interactions with peers	%	12.7	14.6	14.5	8.1	10.0	
	Rely less on parents/hard to find time to help the children	%	1.8	0.9	2.3	1.2	3.1	

Nanos conducted a representative online survey of 2,019 Ontarians 18 years of age and older, between June 23rd and 28th, 2020. *Please note that some results have been shaded due to small sample size.



Was the online learning experience positive, somewhat positive, somewhat negative or negative?

		Ontario 2020-06	Positive	Somewhat positive	Somewhat negative	Negative	Unsure
	children with trouble % g kids/they are	2.4	0.1	1.4	6.4	1.8	
Better quality v subjects	work/more work/more %	5.0	3.6	4.9	6.5	4.2	
More accounta participation	ability/mandatory %	2.3	2.5	2.4	2.7	0.7	
Other	%	7.1	7.2	8.2	4.9	9.0	
Unsure	%	4.1	6.4	3.4	2.5	0.8	



					Please select	the region in w	hich you live fr	om the list below:				Gender				Age		
			Ontario 2020-06	Northern Ontario	Eastern Ontario	Golden Horseshoe West	The GTA - includes Durham, Peel and York Regions	Southwestern Ontario	City of Toronto	Central Ontario	Male	Female	Other	18 to 29	30 to 39	40 to 49	59 to 59	60 plus
Question 10 - [EXPERIENCE WITH	Total	Unwgt N	934	121	118	121	168	138	142	126	424	504	6	249	248	175	157	105
ONLINE LEARNING ONLY] Did the online		Wgt N	932	24	111	151	239	91	192	123	452	474	6	254	163	208	175	132
learning take place live in real-time with	Yes, all the time	%	17.1	15.3	10.4	11.1	20.3	8.2	26.0	17.3	20.0	14.1		20.6	21.1	14.0	15.3	12.6
other students?	Yes, sometimes	%	51.2	44.7	57.2	51.3	52.4	40.2	52.2	51.1	47.5	54.9		51.8	44.6	51.7	53.9	53.7
	Never took place real- time	%	31.7	40.0	32.5	37.6	27.3	51.6	21.8	31.5	32.5	31.0		27.6	34.3	34.3	30.8	33.7



					Please select	the region in w	hich you live fr	om the list below:				Gender				Age		
			Ontario 2020-06	Northern Ontario	Eastern Ontario	Golden Horseshoe West	The GTA - includes Durham, Peel and York Regions	Southwestern Ontario	City of Toronto	Central Ontario	Male	Female	Other	18 to 29	30 to 39	40 to 49	59 to 59	60 plus
Question 11 - [EXPERIENCE WITH	Total	Unwgt N	613	73	78	76	124	66	112	84	276	333	4	173	163	107	105	65
REAL-TIME ONLINE LEARNING ONLY] Was		Wgt N	636	15	75	94	174	44	150	84	305	327	4	184	107	137	121	87
the real-time online experience with other	Useful	%	24.5	22.6	19.6	22.7	29.7	19.9	21.8	27.4	21.6	27.1		19.2	24.7	23.4	23.7	37.9
students useful, somewhat useful,	Somewhat useful	%	52.7	53.0	47.8	56.4	56.6	46.9	53.3	47.0	56.0	49.7		51.8	51.5	54.7	64.9	36.3
somewhat not useful or not useful?	Somewhat not useful	%	14.1	11.2	15.8	16.4	11.1	16.1	15.7	13.3	16.2	12.1		18.1	12.3	13.5	7.7	18.1
	Not useful	%	4.5	10.2	9.4	2.9	0.9	6.1	2.8	10.8	2.1	6.9		5.4	4.8	5.9	2.0	3.6
	Unsure	%	4.2	2.9	7.3	1.7	1.7	11.0	6.5	1.5	4.2	4.1		5.5	6.8	2.5	1.7	4.1



					Please select	the region in w	hich you live fr	om the list below:				Gender				Age		
			Ontario 2020-06	Northern Ontario	Eastern Ontario	Golden Horseshoe West	The GTA - includes Durham, Peel and York Regions	Southwestern Ontario	City of Toronto	Central Ontario	Male	Female	Other	18 to 29	30 to 39	40 to 49	59 to 59	60 plus
Question 12 - Would you support,	Total	Unwgt N	2019	278	290	293	291	287	289	291	978	1030	11	390	463	292	358	516
somewhat support, somewhat oppose or		Wgt N	2011	63	266	343	452	205	408	274	961	1039	11	399	320	342	382	569
oppose restarting schools by having	Support	%	26.1	31.0	28.4	27.1	24.3	26.7	22.2	29.6	27.9	24.5		28.5	22.7	23.5	26.2	27.8
students attend in- person part-time, in	Somewhat support	%	44.8	40.3	43.5	49.2	48.0	43.4	43.8	38.5	45.4	44.2		44.8	48.9	46.4	45.5	40.9
addition to online learning?	Somewhat not support	%	9.9	9.6	8.6	8.1	9.2	12.1	11.3	11.0	10.3	9.6		12.8	9.5	11.3	7.2	9.1
	Not support	%	9.0	8.9	8.5	5.7	8.2	8.6	11.3	11.4	7.5	10.4		7.7	9.2	8.6	10.7	8.7
	Unsure	%	10.3	10.3	11.0	9.9	10.3	9.2	11.3	9.4	8.9	11.4		6.2	9.7	10.2	10.3	13.5



					Please select	the region in w	hich you live fr	om the list below:				Gender				Age		
						Golden	The GTA - includes Durham, Peel and											
			Ontario	Northern	Eastern	Horseshoe	York	Southwestern	City of	Central				18 to	30 to	40 to	59 to	60
			2020-06	Ontario	Ontario	West	Regions	Ontario	Toronto	Ontario	Male	Female	Other	29	39	49	59	plus
Question 13 - Advice of healthcare professionals	Total	Unwgt N	2019	278	290	293	291	287	289	291	978	1030	11	390	463	292	358	516
		Wgt N	2011	63	266	343	452	205	408	274	961	1039	11	399	320	342	382	569
	Important	%	75.6	82.7	74.4	74.7	73.8	76.4	74.8	79.9	71.2	79.6		72.3	73.7	71.2	75.3	81.8
	Somewhat important	%	18.8	13.3	16.5	18.8	22.7	16.5	19.9	15.9	23.0	15.1		20.2	21.7	22.8	19.2	13.5
	Somewhat not important	%	1.7	1.1	4.0	0.6	1.8	2.6	1.6	0.3	2.3	1.1		3.5	1.1	0.9	0.8	1.8
	Not important	%	1.1	1.2	0.9	0.4	0.8	2.2	1.4	1.4	1.5	0.7		1.5	0.8	1.5	0.8	0.9
	Unsure	%	2.8	1.6	4.2	5.6	1.0	2.2	2.3	2.6	2.0	3.6		2.4	2.6	3.6	3.9	2.0



					Please select	t the region in w	hich you live fr	om the list below:				Gender				Age		
			Ontario	Northern	Eastern	Golden Horseshoe	The GTA - includes Durham, Peel and York	Southwestern	City of	Central	NA-I-	Famala	041	18 to 29	30 to 39	40 to 49	59 to	60
Question 14 - Need	Total	Unwgt	2020-06 2019	Ontario 278	Ontario 290	West 293	Regions 291	Ontario 287	Toronto 289	Ontario 291	Male 978	Female 1030	Other 11	390	463	292	59 358	plus 516
for childcare in order to re-open economy		N Wgt N	2011	63	266	343	452	205	408	274	961	1039	11	399	320	342	382	569
	Important	%	52.9	60.2	50.9	55.1	53.2	53.1	49.9	54.3	50.3	55.6		47.4	51.7	52.7	50.0	59.5
	Somewhat important	%	31.4	26.4	33.1	28.6	33.4	33.4	32.5	28.2	33.3	29.7		34.9	32.4	33.2	31.5	27.4
	Somewhat not important	%	6.4	7.5	3.7	6.3	8.0	7.4	6.3	6.1	8.1	4.7		8.7	6.0	5.7	3.9	7.2
	Not important	%	4.2	4.3	5.1	2.4	3.2	3.5	5.6	5.9	4.7	3.7		3.7	5.2	2.6	7.1	3.2
	Unsure	%	5.0	1.6	7.1	7.6	2.2	2.7	5.7	5.5	3.6	6.3		5.2	4.7	5.8	7.6	2.7



					Please select	the region in w	hich you live fr	om the list below:				Gender				Age		
						Golden	The GTA - includes Durham, Peel and											
			Ontario 2020-06	Northern Ontario	Eastern Ontario	Horseshoe West	York Regions	Southwestern Ontario	City of Toronto	Central Ontario	Male	Female	Other	18 to 29	30 to 39	40 to 49	59 to 59	60 plus
Question 15 - Educational needs of	Total	Unwgt N	2019	278	290	293	291	287	289	291	978	1030	11	390	463	292	358	516
children		Wgt N	2011	63	266	343	452	205	408	274	961	1039	11	399	320	342	382	569
	Important	%	74.6	87.1	76.3	77.5	68.8	77.0	72.8	76.6	71.1	77.9		67.8	72.8	76.1	72.3	80.9
	Somewhat important	%	19.8	9.8	16.5	16.9	26.1	17.5	21.0	18.2	21.9	17.6		24.5	22.5	17.9	20.2	15.7
	Somewhat not important	%	1.8	1.3	2.7	0.9	1.1	3.2	1.7	2.1	2.9	0.7		3.5	1.4	1.5	1.5	1.1
	Not important	%	1.0	0.9	0.5	0.3	1.4	0.4	2.0	0.5	1.1	0.9		1.5	1.2	0.2	1.7	0.4
	Unsure	%	2.9	0.9	4.0	4.3	2.5	2.0	2.6	2.6	2.9	3.0		2.7	2.1	4.2	4.2	1.9



					Please select	the region in w	hich you live fr	om the list below:				Gender				Age		
			Ontario 2020-06	Northern Ontario	Eastern Ontario	Golden Horseshoe West	The GTA - includes Durham, Peel and York Regions	Southwestern Ontario	City of Toronto	Central Ontario	Male	Female	Other	18 to 29	30 to 39	40 to 49	59 to 59	60 plus
Question 16 - Mental health needs of	Total	Unwgt N	2019	278	290	293	291	287	289	291	978	1030	11	390	463	292	358	516
children		Wgt N	2011	63	266	343	452	205	408	274	961	1039	11	399	320	342	382	569
	Important	%	72.6	85.4	73.7	75.9	63.5	78.6	69.0	80.2	66.9	77.7		74.1	72.3	71.0	67.8	75.9
	Somewhat important	%	20.3	12.8	18.1	16.6	29.9	15.5	21.6	14.8	25.3	15.8		18.2	20.7	21.4	24.2	18.5
	Somewhat not important	%	2.9	0.3	2.2	2.8	3.3	3.1	3.9	1.7	3.7	2.1		3.3	3.6	2.4	2.4	2.7
	Not important	%	1.4	0.6	1.9	0.3	1.4	0.7	2.9	0.4	2.1	0.7		2.5	0.7	2.0	1.5	0.5
	Unsure	%	2.8	0.9	4.1	4.3	1.8	2.1	2.5	3.0	1.9	3.7		1.9	2.7	3.3	4.2	2.4



					Please select	t the region in w	hich you live fr	om the list below:				Gender				Age		
			Ontario 2020-06	Northern Ontario	Eastern Ontario	Golden Horseshoe West	The GTA - includes Durham, Peel and York Regions	Southwestern Ontario	City of Toronto	Central Ontario	Male	Female	Other	18 to 29	30 to 39	40 to 49	59 to 59	60 plus
Question 17 - Staff Health / Worker	Total	Unwgt N	2019	278	290	293	291	287	289	291	978	1030	11	390	463	292	358	516
Safety		Wgt N	2011	63	266	343	452	205	408	274	961	1039	11	399	320	342	382	569
	Important	%	77.4	82.3	77.6	76.3	75.5	77.4	76.0	83.0	71.9	82.7		75.1	74.4	73.1	78.2	82.9
	Somewhat important	%	16.9	13.9	15.9	16.4	20.7	17.4	17.5	11.5	20.7	13.3		19.7	20.3	16.8	15.4	14.0
	Somewhat not important	%	2.1	1.9	1.8	2.5	1.7	2.8	2.6	1.1	3.4	0.7		2.7	2.1	4.2	1.3	0.8
	Not important	%	1.0	0.9	1.1	0.0	0.8	0.7	1.4	1.9	1.6	0.4		0.2	0.4	2.4	1.5	0.6
	Unsure	%	2.7	0.9	3.6	4.8	1.4	1.7	2.5	2.6	2.4	2.9		2.3	2.8	3.5	3.7	1.6



		:		F	Please select t	he region in w	hich vou live f	rom the list below:				Gender				Age		
		•	Ontario 2020-06	Northern Ontario	Eastern Ontario	Golden Horseshoe West	The GTA - includes Durham, Peel and York Regions	Southwestern Ontario	City of Toronto	Central Ontario	Male	Female	Other	18 to 29	30 to 39	40 to 49	59 to 59	60 plus
Question 18 - Is there anything else	Total	Unwgt N	1140	156	184	155	161	161	173	150	562	572	6	200	264	168	203	305
that should be considered when		Wgt N	1145	37	175	183	253	115	242	141	550	589	6	210	185	195	226	329
deciding about a return to in-person	Nothing else	%	24.0	28.9	23.8	25.4	23.8	18.0	25.4	24.0	26.5	21.9	0.0	22.9	23.3	31.7	25.6	19.4
instruction in schools? [OPEN]	Class size/reduce number of children per class/social distancing	%	10.1	9.7	11.7	8.7	9.4	13.0	9.9	9.4	10.1	10.2	0.0	12.7	14.1	7.7	7.2	9.8
	Health and safety of all/Following health and safety protocols	%	17.1	9.8	12.3	14.7	20.7	15.3	19.3	19.6	15.9	18.1	33.3	21.4	18.5	18.1	14.2	15.1
	Sanitizing/cleaning	%	2.9	1.6	2.2	2.4	3.0	1.7	3.5	4.7	3.5	2.4	0.0	4.5	3.7	1.3	3.5	2.0
	Up to date cases of COVID-19 infections/risk of second wave	%	5.1	5.7	5.5	6.1	5.3	7.1	2.6	5.6	5.4	4.7	16.7	5.2	4.3	5.6	4.5	5.7
	Regular testing for children and teachers/protocol if positive testing	%	3.0	1.5	2.1	5.4	3.3	2.3	2.1	3.0	3.0	3.0	0.0	4.3	2.1	1.4	1.7	4.5
	Review curriculum/flexible school hours/online learning options	%	4.3	6.8	3.9	6.1	4.4	3.9	3.6	3.5	3.3	5.4	0.0	3.0	3.0	5.0	7.3	3.5
	Children's social and educational needs	%	4.6	5.5	5.0	4.8	2.2	9.1	3.9	5.4	3.4	5.7	16.7	5.3	2.5	4.6	4.0	5.8

Nanos conducted a representative online survey of 2,019 Ontarians 18 years of age and older, between June 23rd and 28th, 2020. *Please note that some results have been shaded due to small sample size.



			F	Please select t	he region in wl	nich you live f	om the list below	<u> </u>			Gender				Age		
		Ontario 2020-06	Northern Ontario	Eastern Ontario	Golden Horseshoe West	The GTA - includes Durham, Peel and York Regions	Southwestern Ontario	City of Toronto	Central Ontario	Male	Female	Other	18 to 29	30 to 39	40 to 49	59 to 59	60 plus
Safe transportation/buses	%	1.8	4.1	4.5	1.6	1.2	0.9	0.7	1.6	1.3	2.0	16.7	3.6	0.6	0.5	2.0	1.8
The parents (their time/work schedule, their opinion)	%	2.6	1.6	1.4	5.1	1.1	3.8	2.4	3.3	1.3	3.8	16.7	1.0	3.3	2.6	2.7	3.3
PPE (Masks, gloves,	%	3.1	2.3	3.7	1.2	5.6	1.5	2.8	1.9	2.8	3.3	0.0	1.0	3.3	2.3	3.1	4.6
Vaccine/wait until COVID-19 is over	%	3.1	2.1	1.4	1.1	3.4	4.4	3.8	4.9	2.7	3.4	0.0	0.0	2.9	2.6	5.7	3.5
Teacher's workload/support for teachers	%	2.3	1.5	3.4	4.3	1.3	0.5	3.2	0.0	3.3	1.3	0.0	2.0	0.1	3.4	2.5	2.9
Those who do not have access to high speed internet/a computer	%	1.1	0.5	1.6	1.0	0.6	1.3	1.2	1.4	1.4	0.9	0.0	0.3	1.3	0.5	2.7	0.8
Thoughtful planning/case by case basis	%	3.3	5.2	2.4	1.3	5.4	5.0	3.5	1.4	2.8	3.9	0.0	1.3	3.8	1.8	1.7	6.5
Kids spreading the disease/Protecting high risk individuals (teachers, children, families)	%	1.3	2.0	2.0	0.9	0.0	0.7	2.4	1.3	1.1	1.4	0.0	0.3	0.9	0.7	1.6	2.2
It should be full- time/back to normal	%	2.0	2.9	2.4	1.6	2.5	3.2	0.0	2.9	2.2	1.7	0.0	2.4	1.9	4.0	1.6	0.8
Other	%	2.5	2.5	4.2	2.5	2.0	1.6	3.6	0.5	3.6	1.5	0.0	2.4	2.5	0.8	3.2	3.1
The cost/budget	%	0.6	1.6	0.8	0.0	1.0	0.9	0.0	1.2	1.2	0.1	0.0	1.5	0.7	1.1	0.1	0.2
Unsure	%	5.1	4.2	5.7	5.7	3.7	5.8	6.0	4.4	5.2	5.2	0.0	4.9	7.4	4.4	5.0	4.6

Nanos conducted a representative online survey of 2,019 Ontarians 18 years of age and older, between June 23rd and 28th, 2020. *Please note that some results have been shaded due to small sample size.



					Please select	the region in w	hich you live fi	rom the list below:				Gender				Age		
			Ontario 2020-06	Northern Ontario	Eastern Ontario	Golden Horseshoe West	The GTA - includes Durham, Peel and York Regions	Southwestern Ontario	City of Toronto	Central Ontario	Male	Female	Other	18 to 29	30 to 39	40 to 49	59 to 59	60 plus
Question 19 - More funding for	Total	Unwgt N	2019	278	290	293	291	287	289	291	978	1030	11	390	463	292	358	516
transportation to allow for more school busses		Wgt N	2011	63	266	343	452	205	408	274	961	1039	11	399	320	342	382	569
	Support	%	34.1	39.6	38.3	33.7	27.0	36.0	31.8	43.1	28.7	39.2		34.3	38.6	31.3	32.5	34.2
	Somewhat support	%	34.1	31.8	33.2	35.9	34.3	39.1	33.1	30.7	37.3	31.2		33.8	33.5	40.8	32.3	31.9
	Somewhat not support	%	12.8	16.4	9.4	10.9	15.2	9.7	16.4	10.6	15.1	10.6		15.4	10.9	10.8	12.5	13.5
	Not support	%	9.6	8.5	10.1	9.6	11.7	8.0	8.9	8.0	11.4	7.7		7.9	10.3	7.5	12.7	9.6
. <u> </u>	Unsure	%	9.4	3.7	9.0	9.8	11.9	7.2	9.8	7.6	7.5	11.3		8.7	6.8	9.6	10.0	10.8



				F	Please select	the region in w	hich you live f	rom the list below:				Gender				Age		
			Ontario	Northern	Eastern	Golden Horseshoe	The GTA - includes Durham, Peel and York	Southwestern	City of	Central				18 to	30 to	40 to	59 to	
1			2020-06	Ontario	Ontario	West	Regions	Ontario	Toronto	Ontario	Male	Female	Other	29	39	49	59	60 plus
Question 20 - More funding for additional	Total	Unwgt N	2019	278	290	293	291	287	289	291	978	1030	11	390	463	292	358	516
caretaking and cleaning supplies		Wgt N	2011	63	266	343	452	205	408	274	961	1039	11	399	320	342	382	569
	Support	%	52.5	60.3	57.7	57.9	45.2	50.6	49.2	57.2	45.3	59.3		55.2	57.0	48.2	48.8	53.1
	Somewhat support	%	32.7	31.5	27.7	28.8	39.4	33.4	33.5	29.6	38.2	27.3		29.9	32.5	40.0	31.5	31.1
	Somewhat not support	%	6.9	2.9	6.2	4.5	8.6	6.5	8.9	6.1	8.8	5.1		6.5	4.8	5.6	8.0	8.4
	Not support	%	3.3	3.6	3.6	3.4	3.1	4.3	3.2	2.6	4.1	2.6		3.4	2.0	2.1	5.2	3.4
	Unsure	%	4.6	1.7	4.8	5.4	3.8	5.3	5.1	4.4	3.6	5.7		5.0	3.8	4.1	6.6	3.9



					Please select	the region in w	hich you live fr	om the list below:				Gender				Age		
						Golden	The GTA - includes Durham, Peel and											
			Ontario 2020-06	Northern Ontario	Eastern Ontario	Horseshoe West	York Regions	Southwestern Ontario	City of Toronto	Central Ontario	Male	Female	Other	18 to 29	30 to 39	40 to 49	59 to 59	60 plus
Question 21 - More funding for technology –	Total	Unwgt N	2019	278	290	293	291	287	289	291	978	1030	11	390	463	292	358	516
this includes devices for students and equipment		Wgt N	2011	63	266	343	452	205	408	274	961	1039	11	399	320	342	382	569
for teachers and education workers, as well as increasing the	Support	%	50.1	62.7	54.0	51.9	39.3	51.5	51.0	56.7	46.5	53.5		55.9	51.2	45.8	50.1	48.2
infrastructure for those areas in the province	Somewhat support	%	35.2	27.8	29.7	34.4	48.3	32.4	31.7	29.1	38.1	32.6		29.5	34.4	40.1	34.2	37.4
with limited access	Somewhat not support	%	5.8	4.7	4.7	3.9	5.4	7.3	7.5	7.0	6.9	4.9		8.0	5.2	6.3	5.4	4.7
	Not support	%	3.6	3.3	4.5	3.0	2.9	4.0	4.3	3.4	4.3	2.9		2.2	4.3	2.2	4.7	4.3
	Unsure	%	5.2	1.5	7.0	6.7	4.1	4.7	5.6	3.9	4.2	6.1		4.4	4.8	5.6	5.6	5.4



					Please select	the region in w	hich you live fr	om the list below:				Gender				Age		
			Ontario 2020-06	Northern Ontario	Eastern Ontario	Golden Horseshoe West	The GTA - includes Durham, Peel and York Regions	Southwestern Ontario	City of Toronto	Central Ontario	Male	Female	Other	18 to 29	30 to 39	40 to 49	59 to 59	60 plus
Question 22 - More	Total	Unwgt	2019	278	290	293	291	287	289	291	978	1030	11	390	463	292	358	516
funding for those students with special education needs		N Wgt N	2011	63	266	343	452	205	408	274	961	1039	11	399	320	342	382	569
	Support	%	53.6	64.4	58.2	55.6	46.7	53.8	50.8	59.3	48.6	57.9		56.3	53.8	50.9	49.6	55.7
	Somewhat support	%	30.3	20.4	25.7	27.4	37.0	30.2	33.3	25.4	34.7	26.5		30.0	29.8	34.4	32.0	27.2
	Somewhat not support	%	6.0	7.5	5.4	6.7	5.2	6.6	6.2	5.8	6.6	5.4		5.2	7.8	4.8	7.2	5.4
	Not support	%	3.5	3.4	3.2	3.9	3.0	3.6	2.7	5.2	4.5	2.6		2.2	2.6	3.3	5.0	4.1
	Unsure	%	6.6	4.3	7.5	6.4	8.2	5.8	7.0	4.2	5.7	7.6		6.2	6.0	6.6	6.2	7.6



				Р	lease select	the region in wh	hich you live t	rom the list below	:			Gender			А	ge		
							The GTA											
							includes Durham,											
						Golden	Peel and		611 f							40	59	
			Ontario 2020-06	Northern Ontario	Eastern Ontario	Horseshoe West	York Regions	Southwestern Ontario	City of Toronto	Central Ontario	Male	Female	Other	18 to 29	30 to 39	to 49	to 59	60 plus
Question 23 - More funding for those students	Total	Unwgt N	2019	278	290	293	291	287	289	291	978	1030	11	390	463	292	358	516
who are considered marginalized and/or need help to catch up due to the		Wgt N	2011	63	266	343	452	205	408	274	961	1039	11	399	320	342	382	569
learning gap created by the pandemic	Support	%	53.0	63.5	57.8	57.7	42.2	54.0	51.2	60.0	47.8	57.7		57.7	51.6	48.4	48.9	56.1
	Somewhat support	%	32.0	25.5	25.7	27.8	42.4	30.1	33.7	26.7	36.9	27.6		28.7	36.6	37.8	30.8	29.1
	Somewhat not support	%	5.0	4.8	3.8	6.1	4.4	6.6	4.8	4.8	6.2	3.9		7.4	3.5	4.3	6.8	3.2
	Not support	%	3.8	2.6	4.3	3.5	3.1	5.1	3.7	4.4	5.0	2.8		2.6	3.5	4.1	4.7	4.0
	Unsure	%	6.2	3.6	8.4	4.8	7.9	4.2	6.6	4.1	4.1	8.1		3.5	4.7	5.4	8.8	7.6



					Please select	the region in w	hich you live fi	om the list below:				Gender				Age		
			Ontario	Northern	Eastern	Golden Horseshoe	The GTA - includes Durham, Peel and York	Southwestern	City of	Central				18 to	30 to	40 to	59 to	60
			2020-06	Ontario	Ontario	West	Regions	Ontario	Toronto	Ontario	Male	Female	Other	29	39	49	59	plus
Question 24 - More online learning	Total	Unwgt N	2019	278	290	293	291	287	289	291	978	1030	11	390	463	292	358	516
professional development for teachers		Wgt N	2011	63	266	343	452	205	408	274	961	1039	11	399	320	342	382	569
	Support	%	44.3	52.3	48.1	42.8	41.1	40.6	45.3	46.9	39.8	48.5		48.0	43.9	43.9	43.8	42.3
	Somewhat support	%	35.3	30.0	29.8	36.2	40.3	34.9	33.6	35.3	38.6	32.2		36.0	37.2	36.5	33.5	34.2
	Somewhat not support	%	7.2	7.8	8.3	6.9	6.4	8.7	7.3	6.5	9.1	5.5		7.9	7.4	5.9	7.1	7.4
	Not support	%	6.5	7.7	6.8	4.7	6.9	9.6	6.2	5.5	7.6	5.4		3.3	5.2	5.9	7.2	9.3
	Unsure	%	6.8	2.1	7.1	9.4	5.4	6.1	7.5	5.9	4.9	8.4		4.8	6.3	7.9	8.3	6.7



					Please select	t the region in w	hich you live fi	om the list below:				Gender				Age		
_			Ontario 2020-06	Northern Ontario	Eastern Ontario	Golden Horseshoe West	The GTA - includes Durham, Peel and York Regions	Southwestern Ontario	City of Toronto	Central Ontario	Male	Female	Other	18 to 29	30 to 39	40 to 49	59 to 59	60 plus
Question 25 - More funding for increased	Total	Unwgt N	2019	278	290	293	291	287	289	291	978	1030	11	390	463	292	358	516
online course options for secondary school students		Wgt N	2011	63	266	343	452	205	408	274	961	1039	11	399	320	342	382	569
	Support	%	42.1	46.8	48.7	40.9	39.1	40.6	41.1	43.5	38.9	45.1		47.6	42.9	38.2	39.0	42.0
	Somewhat support	%	36.7	34.9	29.2	36.2	41.8	37.6	37.4	34.6	39.6	34.0		35.5	38.3	41.0	37.1	33.7
	Somewhat not support	%	8.3	7.1	7.8	8.7	7.9	9.9	8.0	8.8	9.6	7.1		7.0	8.9	7.1	8.7	9.5
	Not support	%	6.6	7.8	8.3	5.8	6.3	6.1	6.0	7.6	7.2	6.1		4.1	4.9	5.0	8.9	8.9
	Unsure	%	6.3	3.4	6.0	8.3	4.9	5.8	7.4	5.4	4.7	7.7		5.8	4.9	8.6	6.2	5.9



					Please select	the region in w	hich you live f	rom the list below:				Gender				Age		
			Ontario 2020-06	Northern Ontario	Eastern Ontario	Golden Horseshoe West	The GTA - includes Durham, Peel and York Regions	Southwestern Ontario	City of Toronto	Central Ontario	Male	Female	Other	18 to 29	30 to 39	40 to 49	59 to 59	60 plus
Question 26 - More funding to allow boards	Total	Unwgt N	2019	278	290	293	291	287	289	291	978	1030	11	390	463	292	358	516
to be creative in their learning environments, i.e. outside settings		Wgt N	2011	63	266	343	452	205	408	274	961	1039	11	399	320	342	382	569
	Support	%	38.9	52.2	40.7	41.1	31.3	42.4	37.7	43.2	35.0	42.4		43.6	44.4	40.6	33.7	35.0
	Somewhat support	%	38.1	29.2	35.7	34.7	44.5	38.7	39.5	33.3	41.2	35.3		39.6	37.8	40.6	40.2	34.2
	Somewhat not support	%	9.0	9.7	9.6	9.0	10.1	9.2	6.9	9.1	9.4	8.6		6.6	7.0	8.6	9.9	11.3
	Not support	%	6.2	6.2	6.7	5.7	6.4	5.4	6.4	6.6	8.0	4.6		3.9	5.9	3.2	6.7	9.5
	Unsure	%	7.8	2.7	7.2	9.5	7.7	4.3	9.5	7.7	6.4	9.1		6.3	4.9	7.0	9.5	9.9



Are you concerned, somewhat concerned, somewhat not concerned or not concerned about each of the following? [ROTATE]

					Please selec	t the region in w	hich you live fr	rom the list below:				Gender				Age		
			Ontario 2020-06	Northern Ontario	Eastern Ontario	Golden Horseshoe West	The GTA - includes Durham, Peel and York Regions	Southwestern Ontario	City of Toronto	Central Ontario	Male	Female	Other	18 to 29	30 to 39	40 to 49	59 to 59	60 plus
Question 27 - The pandemic's effects on	Total	Unwgt N	2019	278	290	293	291	287	289	291	978	1030	11	390	463	292	358	516
students' mental health		Wgt N	2011	63	266	343	452	205	408	274	961	1039	11	399	320	342	382	569
	Concerned	%	53.7	54.2	56.7	53.4	49.7	51.9	54.8	57.1	46.3	60.3		57.8	59.5	55.9	48.9	49.4
	Somewhat concerned	%	31.5	35.7	30.2	27.2	34.7	37.2	31.9	27.1	35.7	27.6		28.8	29.6	28.3	34.9	34.2
	Somewhat not concerned	%	8.9	5.1	5.9	12.8	10.3	5.4	8.4	9.0	11.5	6.5		8.7	7.1	9.9	8.4	9.8
	Not concerned	%	3.3	4.5	3.8	2.8	3.1	3.2	2.8	4.0	4.1	2.5		2.5	2.1	3.6	4.7	3.2
	Unsure	%	2.7	0.5	3.5	3.8	2.1	2.3	2.1	2.8	2.4	3.0		2.2	1.8	2.3	3.0	3.4



Are you concerned, somewhat concerned, somewhat not concerned or not concerned about each of the following? [ROTATE]

					Please select	t the region in w	hich you live fr	om the list below:				Gender				Age		
						Golden	The GTA - includes Durham, Peel and											
			Ontario 2020-06	Northern Ontario	Eastern Ontario	Horseshoe West	York Regions	Southwestern Ontario	City of Toronto	Central Ontario	Male	Female	Other	18 to 29	30 to 39	40 to 49	59 to 59	60 plus
Question 28 - The pandemic's effects on	Total	Unwgt N	2019	278	290	293	291	287	289	291	978	1030	11	390	463	292	358	516
teachers' and education workers'		Wgt N	2011	63	266	343	452	205	408	274	961	1039	11	399	320	342	382	569
mental health	Concerned	%	39.7	46.7	41.1	35.7	38.9	37.5	42.2	41.3	33.5	45.4		44.7	47.2	38.1	34.1	36.8
	Somewhat concerned	%	35.6	31.8	37.5	33.7	35.1	41.0	36.6	32.7	37.6	33.8		37.8	30.8	32.6	40.4	35.5
	Somewhat not concerned	%	12.6	12.2	9.8	15.3	14.0	13.9	9.7	13.2	15.2	10.4		9.5	11.4	14.2	10.6	15.9
	Not concerned	%	9.1	8.8	8.0	9.9	9.9	6.0	9.4	9.9	10.7	7.7		5.8	7.6	11.6	11.7	9.1
	Unsure	%	2.9	0.5	3.6	5.4	2.1	1.7	2.1	3.0	3.1	2.7		2.3	3.0	3.5	3.2	2.7



					Please select	the region in w	hich you live f	om the list below:				Gender				Age		
						Golden	The GTA - includes Durham, Peel and											
			Ontario	Northern	Eastern	Horseshoe	York	Southwestern	City of	Central		- 1	0.1	18 to	30 to	40 to	59 to	60
Question 29 - What is a more important	Total	Unwgt N	2020-06 2019	Ontario 278	Ontario 290	West 293	Regions 291	Ontario 287	Toronto 289	Ontario 291	Male 978	Female 1030	Other 11	29 390	39 463	49 292	59 358	plus 516
spending priority for the government? [ROTATE]		Wgt N	2011	63	266	343	452	205	408	274	961	1039	11	399	320	342	382	569
	Spending money on public education	%	50.6	57.1	46.9	56.5	45.0	47.1	53.8	52.0	51.4	49.5		47.2	53.9	51.6	49.1	51.4
	Eliminating the deficit and paying down the debt	%	27.3	21.5	26.3	23.6	30.2	27.3	28.7	27.0	30.4	24.5		29.4	25.2	26.7	29.0	26.1
	Unsure	%	22.2	21.3	26.8	19.8	24.7	25.6	17.4	21.0	18.3	26.0		23.5	21.0	21.7	21.9	22.4





Our last few questions will help us group responses. How many children, if any do you have in the public school system?

			Ontario 2020-06	No children in PS system	Has children in PS system	Refusal/no answer
Question 1 - If upon the advice of the Chief Medical Officer of health, the government decides to re-open schools in September, how comfortable would you be with students, staff and education	Total	Unwgt N	2019	1298	683	38
		Wgt N	2011	1286	687	38
	Comfortable	%	16.9	16.0	18.2	24.6
workers returning to the school environment?	Somewhat comfortable	%	35.0	35.0	34.7	42.5
	Somewhat uncomfortable	%	26.8	27.6	25.3	28.8
	Uncomfortable	%	15.2	14.1	18.0	4.0
	Unsure	%	6.0	7.4	3.8	0.0

			Ontario 2020-06	No children in PS system	Has children in PS system	Refusal/no answer
Question 2 - Are you likely,	Total	Unwgt N	2019	1298	683	38
somewhat likely, somewhat not likely or not likely to keep your child home from school this coming September?		Wgt N	2011	1286	687	38
	Likely	%	9.7	8.5	12.0	8.1
	Somewhat likely	%	20.2	14.0	32.0	15.7
	Somewhat not likely	%	17.8	15.2	22.4	23.3
	Not likely	%	23.6	26.0	18.6	35.3
	Unsure	%	28.6	36.3	15.0	17.6



Our last few questions will help us group responses. How many children, if any do you have in the public school system?

			Ontario 2020-06	No children in PS system	Has children in PS system	Refusal/no answer
Question 3 - Would you support, somewhat support, somewhat oppose or oppose a mixed model of education delivery in which a portion of the student's education is delivered in-person and a portion	Total	Unwgt N	2019	1298	683	38
		Wgt N	2011	1286	687	38
	Support	%	28.1	28.9	26.4	28.6
delivered online?	Somewhat support	%	44.2	42.4	48.2	35.2
	Somewhat not support	%	10.5	9.3	12.2	23.1
	Not support	%	8.8	8.8	8.9	6.9
	Unsure	%	8.3	10.5	4.3	6.2

When undertaking online learning, is it important, somewhat important, somewhat not important or not important for students of each of the following types to also have real-time / live interaction with their teacher and other students? [RANDOMIZE]

			Ontario 2020-06	No children in PS system	Has children in PS system	Refusal/no answer
Question 4 - Kindergarten – Grade 3 students	Total	Unwgt N	2019	1298	683	38
		Wgt N	2011	1286	687	38
	Important	%	63.9	66.3	59.4	66.4
	Somewhat important	%	21.4	19.2	25.7	16.2
	Somewhat unimportant	%	5.4	4.6	6.8	8.6
	Unimportant	%	4.7	4.4	5.4	2.5
	Unsure	%	4.6	5.5	2.8	6.3



When undertaking online learning, is it important, somewhat important, somewhat not important or not important for students of each of the following types to also have real-time / live interaction with their teacher and other students? [RANDOMIZE]

Our last few questions will help us group responses. How many children, if any do you have in the public school system?

			Ontario 2020-06	No children in PS system	Has children in PS system	Refusal/no answer
Question 5 - Grades 4-8	Total	Unwgt N	2019	1298	683	38
		Wgt N	2011	1286	687	38
	Important	%	63.8	63.2	64.2	73.6
	Somewhat important	%	26.6	26.8	26.8	17.6
	Somewhat unimportant	%	4.2	3.2	6.2	1.2
	Unimportant	%	1.5	1.5	1.4	1.2
	Unsure	%	4.0	5.3	1.4	6.3

When undertaking online learning, is it important, somewhat important, somewhat not important or not important for students of each of the following types to also have real-time / live interaction with their teacher and other students? [RANDOMIZE]

			Ontario 2020-06	No children in PS system	Has children in PS system	Refusal/no answer
Question 6 - Secondary	Total	Unwgt N	2019	1298	683	38
		Wgt N	2011	1286	687	38
	Important	%	52.0	50.4	55.1	51.4
	Somewhat important	%	32.4	32.4	32.7	25.6
	Somewhat unimportant	%	7.8	8.2	7.4	2.8
	Unimportant	%	3.6	3.8	3.2	5.2
	Unsure	%	4.1	5.2	1.6	14.9



Our last few questions will help us group responses. How many children, if any do you have in the public school system?

			Ontario 2020-06	No children in PS system	Has children in PS system	Refusal/no answer
Question 7 - During the current school year, did your household	Total	Unwgt N	2019	1298	683	38
have any experience with online learning?		Wgt N	2011	1286	687	38
	Yes	%	46.5	26.1	83.8	64.3
	No	%	53.5	73.9	16.2	35.7

			Ontario 2020-06	No children in PS system	Has children in PS system	Refusal/no answer
Question 8 – [EXPERIENCE WITH ONLINE LEARNING ONLY] Was the	Total	Unwgt N	936	335	576	25
online learning experience positive, somewhat positive, somewhat negative or negative?		Wgt N	934	334	575	25
	Positive	%	20.9	24.7	18.2	33.1
	Somewhat positive	%	48.3	45.5	50.0	46.3
	Somewhat negative	%	20.8	20.6	21.5	9.5
	Negative	%	7.3	7.0	7.4	11.2
	Unsure	%	2.6	2.1	3.0	0.0





			Our last few questions will help us group responses. How many children, if any do you have in the public school system?				
			Ontario 2020-06	No children in PS system	Has children in PS system	Refusal/no answer	
Question 9 – [EXPERIENCE WITH	Total	Unwgt N	841	290	531	20	
ONLY LEARNING] What would have		Wgt N	848	295	532	21	
made the online learning experience better? [OPEN]	Better Internet connection/better technology/platform	%	10.9	13.9	9.5	2.9	
	Nothing	%	10.0	9.6	10.5	0.0	
	More preparation from teachers and boards	%	5.0	8.0	3.5	0.0	
	Smaller class sizes/meet ups in small groups	%	0.9	0.6	1.1	0.0	
	More resources for parents and students/instructions on what to do	%	8.8	8.4	8.8	14.2	
	More hands on learning/more interactive	%	3.4	1.8	4.2	5.0	
	More time to complete tasks/more flexible	%	2.7	3.0	2.4	4.4	
	Direct interaction with teachers/one-on-one time	%	15.6	15.2	15.3	30.3	
	More structured/organized	%	7.3	6.6	7.5	12.6	
	Have more live classes/meetings/interactions with peers	%	12.8	9.3	14.9	8.1	
	Rely less on parents/hard to find time to help the children	%	1.8	2.2	1.6	0.0	
	Really hard for children with trouble in school/young kids/they are struggling	%	2.4	1.5	3.0	0.0	
	Better quality work/more work/more subjects	%	4.9	5.4	4.9	0.0	
	More accountability/mandatory participation	%	2.3	2.8	2.1	0.0	
	Other	%	7.3	7.2	7.3	8.0	
	Unsure	%	4.1	4.5	3.4	14.5	

Our last few questions will help us group responses. How many children, if any do you have in the public school system?

			Ontario 2020-06	No children in PS system	Has children in PS system	Refusal/no answer
Question 10 - [EXPERIENCE WITH ONLINE LEARNING ONLY] Did the online learning take place live in real-time with other students?	Total	Unwgt N	934	335	575	24
		Wgt N	932	334	574	24
	Yes, all the time	%	17.1	18.0	16.0	31.6
	Yes, sometimes	%	51.2	48.9	52.7	48.2
	Never took place real-time	%	31.7	33.2	31.4	20.1



			Ontario 2020-06	No children in PS system	Has children in PS system	Refusal/no answer
Question 11 - [EXPERIENCE WITH REAL-TIME ONLINE LEARNING	Total	Unwgt N	613	216	379	18
ONLY] Was the real-time online experience with other students useful, somewhat useful, somewhat not useful or not useful?		Wgt N	636	223	394	19
	Useful	%	24.5	22.3	24.1	57.5
	Somewhat useful	%	52.7	50.0	55.4	28.8
	Somewhat not useful	%	14.1	17.1	12.9	6.6
	Not useful	%	4.5	5.6	3.8	7.1
	Unsure	%	4.2	5.1	3.8	0.0

			Ontario 2020-06	No children in PS system	Has children in PS system	Refusal/no answer
Question 12 - Would you support, somewhat support, somewhat	Total	Unwgt N	2019	1298	683	38
oppose or oppose restarting schools by having students attend in-person part-time, in addition to online learning?		Wgt N	2011	1286	687	38
	Support	%	26.1	26.6	24.7	33.4
	Somewhat support	%	44.8	43.3	48.2	33.6
	Somewhat not support	%	9.9	9.7	9.9	18.0
	Not support	%	9.0	8.3	10.5	1.9
	Unsure	%	10.3	12.1	6.7	13.1



Is it important, somewhat important, somewhat not important or not important to consider each of the following when thinking of a return to in-person instruction in schools?

[RANDOMIZE]

Our last few questions will help us group responses. How many children, if any do you have in the public school system?

			Ontario 2020-06	No children in PS system	Has children in PS system	Refusal/no answer
Question 13 - Advice of healthcare professionals?	Total	Unwgt N	2019	1298	683	38
		Wgt N	2011	1286	687	38
	Important	%	75.6	78.0	71.2	74.2
	Somewhat important	%	18.8	16.0	23.8	23.8
	Somewhat not important	%	1.7	1.2	2.8	0.0
	Not important	%	1.1	1.0	1.4	0.0
	Unsure	%	2.8	3.9	0.8	2.1

Is it important, somewhat important, somewhat not important or not important to consider each of the following when thinking of a return to in-person instruction in schools?

[RANDOMIZE]

			Ontario 2020-06	No children in PS system	Has children in PS system	Refusal/no answer
Question 14 - Need for childcare in order to re-open economy	Total	Unwgt N	2019	1298	683	38
		Wgt N	2011	1286	687	38
	Important	%	52.9	55.2	49.0	44.3
	Somewhat important	%	31.4	28.7	36.1	40.0
	Somewhat not important	%	6.4	6.1	7.3	4.4
	Not important	%	4.2	4.4	3.9	5.6
	Unsure	%	5.0	5.7	3.6	5.7



Is it important, somewhat important, somewhat not important or not important to consider each of the following when thinking of a return to in-person instruction in schools?

[RANDOMIZE]

Our last few questions will help us group responses. How many children, if any do you have in the public school system?

			Ontario 2020-06	No children in PS system	Has children in PS system	Refusal/no answer
Question 15 - Educational needs of children	Total	Unwgt N	2019	1298	683	38
		Wgt N	2011	1286	687	38
	Important	%	74.6	75.1	73.4	79.6
	Somewhat important	%	19.8	19.0	21.3	18.3
	Somewhat not important	%	1.8	1.4	2.5	0.0
	Not important	%	1.0	0.6	1.7	0.0
	Unsure	%	2.9	3.9	1.2	2.1

Is it important, somewhat important, somewhat not important or not important to consider each of the following when thinking of a return to in-person instruction in schools?

[RANDOMIZE]

			Ontario 2020-06	No children in PS system	Has children in PS system	Refusal/no answer
Question 16 - Mental health needs of children	Total	Unwgt N	2019	1298	683	38
		Wgt N	2011	1286	687	38
	Important	%	72.6	74.2	70.0	66.5
	Somewhat important	%	20.3	18.6	23.0	30.2
	Somewhat not important	%	2.9	2.2	4.1	1.2
	Not important	%	1.4	1.1	2.0	0.0
	Unsure	%	2.8	3.9	0.9	2.1



Is it important, somewhat important, somewhat not important or not important to consider each of the following when thinking of a return to in-person instruction in schools?

[RANDOMIZE]

			Ontario 2020-06	No children in PS system	Has children in PS system	Refusal/no answer
Question 17 - Staff Health / Worker Safety	Total	Unwgt N	2019	1298	683	38
		Wgt N	2011	1286	687	38
	Important	%	77.4	78.9	75.1	67.8
	Somewhat important	%	16.9	15.1	19.7	24.0
	Somewhat not important	%	2.1	1.6	3.1	1.2
	Not important	%	1.0	0.8	1.1	3.7
	Unsure	%	2.7	3.5	1.0	3.3

NANOS

			Our last few questions will help us group responses. How many children, if any do you have in the public school system?				
			-	No children in PS	Has children in PS		
			Ontario 2020-06	system	system	Refusal/no answer	
Question 18 - Is there anything else	Total	Unwgt N	1140	685	432	23	
that should be considered when		Wgt N	1145	685	438	23	
deciding about a return to in- person instruction in schools? [OPEN]	Nothing else	%	24.0	23.6	24.0	36.4	
	Class size/reduce number of children per class/social distancing	%	10.1	10.7	9.1	11.9	
	Health and safety of all/Following health and safety protocols	%	17.1	15.5	20.4	2.1	
	Sanitizing/cleaning	%	2.9	2.1	4.0	5.5	
	Up to date cases of COVID-19 infections/risk of second wave	%	5.1	5.4	4.5	10.1	
	Regular testing for children and teachers/protocol if positive testing	%	3.0	3.8	1.9	0.0	
	Review curriculum/flexible school hours/online learning options	%	4.3	4.2	4.7	0.0	
	Children's social and educational needs	%	4.6	5.1	3.5	13.5	
	Safe transportation/buses	%	1.8	2.4	0.9	0.0	
	The parents (their time/work schedule, their opinion)	%	2.6	2.3	3.4	0.0	
	PPE (Masks, gloves,	%	3.1	3.7	2.2	0.0	
	Vaccine/wait until COVID-19 is over	%	3.1	2.6	3.9	0.0	
	Teacher's workload/support for teachers	%	2.3	1.8	2.5	11.5	
	Those who do not have access to high speed internet/a computer	%	1.1	1.4	0.8	0.0	
	Thoughtful planning/case by case basis	%	3.3	3.8	2.7	0.0	
	Kids spreading the disease/Protecting high risk individuals (teachers, children, families)	%	1.3	1.6	0.8	0.0	
	It should be full-time/back to normal	%	2.0	1.7	2.5	0.0	
	Other	%	2.5	2.0	3.2	6.6	
	The cost/budget	%	0.6	1.0	0.1	0.0	



All schools will have to make significant changes to the way students are transported to and from school as well as the physical setting of classrooms and common areas in schools to ensure proper social distancing. In terms of additional or increased areas for government funding, would you support, somewhat support, somewhat oppose or oppose each of the following? [RANDOMIZE]

Our last few questions will help us group responses. How many children, if any do you have in the public school system?

			Ontario 2020-06	No children in PS system	Has children in PS system	Refusal/no answer
Question 19 - More funding for transportation to allow for more school busses	Total	Unwgt N	2019	1298	683	38
		Wgt N	2011	1286	687	38
	Support	%	34.1	32.6	37.2	30.2
	Somewhat support	%	34.1	33.2	35.9	31.3
	Somewhat not support	%	12.8	13.2	12.3	7.5
	Not support	%	9.6	10.4	7.9	11.3
	Unsure	%	9.4	10.5	6.7	19.8

All schools will have to make significant changes to the way students are transported to and from school as well as the physical setting of classrooms and common areas in schools to ensure proper social distancing. In terms of additional or increased areas for government funding, would you support, somewhat support, somewhat oppose or oppose each of the following? [RANDOMIZE]

			Ontario 2020-06	No children in PS system	Has children in PS system	Refusal/no answer
Question 20 - More funding for additional caretaking and cleaning	Total	Unwgt N	2019	1298	683	38
supplies		Wgt N	2011	1286	687	38
	Support	%	52.5	51.1	55.6	41.7
	Somewhat support	%	32.7	32.9	31.9	39.7
	Somewhat not support	%	6.9	6.4	7.6	11.7
	Not support	%	3.3	3.9	2.3	1.2
	Unsure	%	4.6	5.7	2.6	5.7



All schools will have to make significant changes to the way students are transported to and from school as well as the physical setting of classrooms and common areas in schools to ensure proper social distancing. In terms of additional or increased areas for government funding, would you support, somewhat support, somewhat oppose or oppose each of the following? [RANDOMIZE]

Our last few questions will help us group responses. How many children, if any do you have in the public school system?

			Ontario 2020-06	No children in PS system	Has children in PS system	Refusal/no answer
Question 21 - More funding for technology – this includes devices for students and equipment for teachers and education workers, as well as increasing the infrastructure for those areas in the province with limited access	Total	Unwgt N	2019	1298	683	38
		Wgt N	2011	1286	687	38
	Support	%	50.1	46.7	57.0	40.0
	Somewhat support	%	35.2	37.0	31.8	38.2
	Somewhat not support	%	5.8	5.5	6.3	9.6
	Not support	%	3.6	4.4	2.2	3.7
	Unsure	%	5.2	6.5	2.6	8.5

All schools will have to make significant changes to the way students are transported to and from school as well as the physical setting of classrooms and common areas in schools to ensure proper social distancing. In terms of additional or increased areas for government funding, would you support, somewhat support, somewhat oppose or oppose each of the following? [RANDOMIZE]

			Ontario 2020-06	No children in PS system	Has children in PS system	Refusal/no answer
Question 22 - More funding for those students with special	Total	Unwgt N	2019	1298	683	38
education needs		Wgt N	2011	1286	687	38
	Support	%	53.6	52.8	54.8	58.2
	Somewhat support	%	30.3	29.5	32.3	22.8
	Somewhat not support	%	6.0	6.2	5.7	2.0
	Not support	%	3.5	4.1	2.6	0.0
	Unsure	%	6.6	7.4	4.6	17.0



All schools will have to make significant changes to the way students are transported to and from school as well as the physical setting of classrooms and common areas in schools to ensure proper social distancing. In terms of additional or increased areas for government funding, would you support, somewhat support, somewhat oppose or oppose each of the following? [RANDOMIZE]

Our last few questions will help us group responses. How many children, if any do you have in the public school system?

			Ontario 2020-06	No children in PS system	Has children in PS system	Refusal/no answer
Question 23 - More funding for those students who are considered marginalized and/or need help to catch up due to the learning gap created by the pandemic	Total	Unwgt N	2019	1298	683	38
		Wgt N	2011	1286	687	38
	Support	%	53.0	51.9	55.9	39.0
	Somewhat support	%	32.0	32.2	31.5	34.9
	Somewhat not support	%	5.0	4.3	6.1	7.5
	Not support	%	3.8	4.2	3.3	0.0
	Unsure	%	6.2	7.5	3.1	18.6

All schools will have to make significant changes to the way students are transported to and from school as well as the physical setting of classrooms and common areas in schools to ensure proper social distancing. In terms of additional or increased areas for government funding, would you support, somewhat support, somewhat oppose or oppose each of the following? [RANDOMIZE]

			Ontario 2020-06	No children in PS system	Has children in PS system	Refusal/no answer
Question 24 - More online learning professional development for	Total	Unwgt N	2019	1298	683	38
teachers		Wgt N	2011	1286	687	38
	Support	%	44.3	41.4	50.3	33.4
	Somewhat support	%	35.3	36.3	33.1	40.3
	Somewhat not support	%	7.2	7.2	7.5	3.5
	Not support	%	6.5	7.1	5.0	12.6
	Unsure	%	6.8	8.0	4.2	10.1



All schools will have to make significant changes to the way students are transported to and from school as well as the physical setting of classrooms and common areas in schools to ensure proper social distancing. In terms of additional or increased areas for government funding, would you support, somewhat support, somewhat oppose or oppose each of the following? [RANDOMIZE]

Our last few questions will help us group responses. How many children, if any do you have in the public school system?

			Ontario 2020-06	No children in PS system	Has children in PS system	Refusal/no answer
Question 25 - More funding for increased online course options for	Total	Unwgt N	2019	1298	683	38
secondary school students		Wgt N	2011	1286	687	38
	Support	%	42.1	39.4	47.2	39.1
	Somewhat support	%	36.7	36.8	36.1	40.8
	Somewhat not support	%	8.3	8.5	7.9	10.0
	Not support	%	6.6	7.9	4.7	1.6
	Unsure	%	6.3	7.3	4.2	8.5

All schools will have to make significant changes to the way students are transported to and from school as well as the physical setting of classrooms and common areas in schools to ensure proper social distancing. In terms of additional or increased areas for government funding, would you support, somewhat support, somewhat oppose or oppose each of the following? [RANDOMIZE]

			Ontario 2020-06	No children in PS system	Has children in PS system	Refusal/no answer
Question 26 - More funding to allow boards to be creative in their	Total	Unwgt N	2019	1298	683	38
learning environments, i.e. outside settings		Wgt N	2011	1286	687	38
	Support	%	38.9	36.2	43.8	44.8
	Somewhat support	%	38.1	36.2	42.1	30.0
	Somewhat not support	%	9.0	10.3	6.9	1.2
	Not support	%	6.2	7.5	3.7	8.5
	Unsure	%	7.8	9.9	3.5	15.5




Are you concerned, somewhat concerned, somewhat not concerned or not concerned about each of the following? [ROTATE]

Our last few questions will help us group responses. How many children, if any do you have in the public school system?

			Ontario 2020-06	No children in PS system	Has children in PS system	Refusal/no answer
Question 27 - The pandemic's effects on students' mental health	Total	Unwgt N	2019	1298	683	38
enects on students mentameann		Wgt N	2011	1286	687	38
	Concerned	%	53.7	49.8	60.5	62.2
	Somewhat concerned	%	31.5	34.3	26.9	21.9
	Somewhat not concerned	%	8.9	8.9	8.7	11.8
	Not concerned	%	3.3	3.8	2.3	1.9
	Unsure	%	2.7	3.3	1.6	2.1

Are you concerned, somewhat concerned, somewhat not concerned or not concerned about each of the following? [ROTATE]

			Ontario 2020-06	No children in PS system	Has children in PS system	Refusal/no answer
Question 28 - The pandemic's effects on teachers' and education	Total	Unwgt N	2019	1298	683	38
workers' mental health		Wgt N	2011	1286	687	38
	Concerned	%	39.7	37.4	44.2	39.3
	Somewhat concerned	%	35.6	36.0	35.3	30.8
	Somewhat not concerned	%	12.6	13.5	10.5	19.6
	Not concerned	%	9.1	10.0	7.6	8.2
	Unsure	%	2.9	3.2	2.4	2.1



			Ontario 2020-06	No children in PS system	Has children in PS system	Refusal/no answer
Question 29 - What is a more important spending priority for the	Total	Unwgt N	2019	1298	683	38
government? [ROTATE]		Wgt N	2011	1286	687	38
	Spending money on public education	%	50.6	45.5	60.2	49.2
	Eliminating the deficit and paying down the debt	%	27.3	30.4	21.0	33.7
	Unsure	%	22.2	24.1	18.8	17.1



				Zero		Two or more	
			Ontario 2020-06	in PS	One in PS	in PS	Refusal/no answer
Question 1 - If upon the advice of the Chief Medical Officer of health, the government decides to re-open schools in September, how comfortable	Total	Unwgt N	2019	1298	426	257	38
would you be with students, staff and education workers returning to the school environment?		Wgt N	2011	1286	440	248	38
	Comfortable	%	16.9	16.0	19.4	16.0	24.6
	Somewhat comfortable	%	35.0	35.0	33.7	36.5	42.5
	Somewhat uncomfortable	%	26.8	27.6	26.3	23.5	28.8
	Uncomfortable	%	15.2	14.1	16.3	20.9	4.0
	Unsure	%	6.0	7.4	4.2	3.1	0.0



Our last few questions will help us group responses. How many children, if any do you have in the public school system?

			Ontario 2020-06	Zero in PS	One in PS	Two or more in PS	Refusal/no answer
Question 2 - Are you likely, somewhat likely, somewhat not likely or not likely to keep your child home from school this coming September?	Total	Unwgt N	2019	1298	426	257	38
clina none from serior this coming september:		Wgt N	2011	1286	440	248	38
	Likely	%	9.7	8.5	10.0	15.6	8.1
	Somewhat likely	%	20.2	14.0	34.2	28.2	15.7
	Somewhat not likely	%	17.8	15.2	20.7	25.6	23.3
	Not likely	%	23.6	26.0	18.3	19.0	35.3
	Unsure	%	28.6	36.3	16.8	11.6	17.6

			Ontario 2020-06	Zero in PS	One in PS	Two or more in PS	Refusal/no answer
Question 3 - Would you support, somewhat support, somewhat oppose or oppose a mixed model of education delivery in which a portion of the student's	Total	Unwgt N	2019	1298	426	257	38
education is delivered in-person and a portion delivered online?		Wgt N	2011	1286	440	248	38
	Support	%	28.1	28.9	26.3	26.6	28.6
	Somewhat support	%	44.2	42.4	50.0	44.9	35.2
	Somewhat not support	%	10.5	9.3	10.3	15.4	23.1
	Not support	%	8.8	8.8	7.6	11.2	6.9
	Unsure	%	8.3	10.5	5.7	1.9	6.2



When undertaking online learning, is it important, somewhat important, somewhat not important or not important for students of each of the following types to also have real-time / live interaction with their teacher and other students?

[RANDZIME]

			Ontario 2020-06	Zero in PS	One in PS	Two or more in PS	Refusal/no answer
Question 4 - Kindergarten – Grade 3 students	Total	Unwgt N	2019	1298	426	257	38
		Wgt N	2011	1286	440	248	38
	Important	%	63.9	66.3	58.0	61.8	66.4
	Somewhat important	%	21.4	19.2	27.3	22.8	16.2
	Somewhat unimportant	%	5.4	4.6	6.7	7.1	8.6
	Unimportant	%	4.7	4.4	5.3	5.5	2.5
	Unsure	%	4.6	5.5	2.8	2.8	6.3



When undertaking online learning, is it important, somewhat important, somewhat not important or not important for students of each of the following types to also have real-time / live interaction with their teacher and other students?

[RANDZIME]

			Ontario 2020-06	Zero in PS	One in PS	Two or more in PS	Refusal/no answer
Question 5 - Grades 4-8	Total	Unwgt N	2019	1298	426	257	38
		Wgt N	2011	1286	440	248	38
	Important	%	63.8	63.2	61.6	68.8	73.6
	Somewhat important	%	26.6	26.8	29.3	22.3	17.6
	Somewhat unimportant	%	4.2	3.2	6.2	6.1	1.2
	Unimportant	%	1.5	1.5	1.2	1.9	1.2
	Unsure	%	4.0	5.3	1.7	0.9	6.3



When undertaking online learning, is it important, somewhat important, somewhat not important or not important for students of each of the following types to also have real-time / live interaction with their teacher and other students?

[RANDZIME]

Our last few questions will help us group responses. How many children, if any do you have in the public school system?

			Ontario 2020-06	Zero in PS	One in PS	Two or more in PS	Refusal/no answer
Question 6 - Secondary	Total	Unwgt N	2019	1298	426	257	38
		Wgt N	2011	1286	440	248	38
	Important	%	52.0	50.4	52.6	59.6	51.4
	Somewhat important	%	32.4	32.4	35.4	27.9	25.6
	Somewhat unimportant	%	7.8	8.2	7.7	6.8	2.8
	Unimportant	%	3.6	3.8	2.5	4.4	5.2
	Unsure	%	4.1	5.2	1.8	1.2	14.9

Our last few questions will help us group responses. How many children, if any do you have in the public school system?

			Ontario 2020-06	Zero in PS	One in PS	Two or more in PS	Refusal/no answer
Question 7 - During the current school year, did your household have any experience with online learning?	Total	Unwgt N	2019	1298	426	257	38
·		Wgt N	2011	1286	440	248	38
	Yes	%	46.5	26.1	79.7	91.2	64.3
	No	%	53.5	73.9	20.3	8.8	35.7

Nanos conducted a representative online survey of 2,019 Ontarians 18 years of age and older, between June 23rd and 28th, 2020. *Please note that some results have been shaded due to small sample size.



			Ontario 2020-06	Zero in PS	One in PS	Two or more in PS	Refusal/no answer
Question 8 – [EXPERIENCE WITH ONLINE LEARNING ONLY] Was the online learning experience positive, somewhat positive, somewhat negative or negative?	Total	Unwgt N	936	335	343	233	25
		Wgt N	934	334	350	226	25
	Positive	%	20.9	24.7	18.2	18.2	
	Somewhat positive	%	48.3	45.5	52.6	45.9	
	Somewhat negative	%	20.8	20.6	19.8	24.0	
	Negative	%	7.3	7.0	6.0	9.5	
	Unsure	%	2.6	2.1	3.4	2.3	



			Ontario 2020-06	Zero	One	Two or more	Refusal/no answer
Question 9 - What would have made the online learning experience better? [OPEN]	Total	Unwgt N	841	290	314	217	20
		Wgt N	848	295	324	209	21
	Better Internet connection/better technology/platform	%	10.9	13.9	9.0	10.4	
	Nothing	%	10.0	9.6	11.1	9.7	
	More preparation from teachers and boards	%	5.0	8.0	3.7	3.3	
	Smaller class sizes/meet ups in small groups	%	0.9	0.6	1.3	0.6	
	More resources for parents and students/instructions on what to do	%	8.8	8.4	10.3	6.5	
	More hands on learning/more interactive	%	3.4	1.8	4.7	3.5	
	More time to complete tasks/more flexible	%	2.7	3.0	3.0	1.4	
	Direct interaction with teachers/one-on- one time	%	15.6	15.2	15.5	15.0	
	More structured/organized	%	7.3	6.6	7.8	6.9	
	Have more live classes/meetings/interactions with peers	%	12.8	9.3	14.0	16.3	
	Rely less on parents/hard to find time to help the children	%	1.8	2.2	2.2	0.8	
	Really hard for children with trouble in school/young kids/they are struggling	%	2.4	1.5	1.3	5.6	
	Better quality work/more work/more subjects	%	4.9	5.4	4.5	5.5	
	More accountability/mandatory participation	%	2.3	2.8	1.0	3.8	
	Other	%	7.3	7.2	6.7	8.2	
	Unsure	%	4.1	4.5	3.9	2.6	



Our last few questions will help us group responses. How many children, if any do you have in the public school system?

			Ontario 2020-06	Zero in PS	One in PS	Two or more in PS	Refusal/no answer
Question 10 - [EXPERIENCE WITH ONLINE LEARNING ONLY] Did the online learning take place live in real-time with other students?	Total	Unwgt N	934	335	343	232	24
		Wgt N	932	334	349	225	24
	Yes, all the time	%	17.1	18.0	21.2	7.8	
	Yes, sometimes	%	51.2	48.9	48.0	59.9	
	Never took place real-time	%	31.7	33.2	30.8	32.3	

			Ontario 2020-06	Zero in PS	One in PS	Two or more in PS	Refusal/no answer
Question 11 - [EXPERIENCE WITH REAL-TIME ONLINE LEARNING ONLY] Was the real-time online experience with other students useful, somewhat useful, somewhat not useful or not useful?	Total	Unwgt N	613	216	230	149	18
		Wgt N	636	223	241	152	19
	Useful	%	24.5	22.3	26.2	20.7	
	Somewhat useful	%	52.7	50.0	55.6	55.2	
	Somewhat not useful	%	14.1	17.1	11.5	15.0	
	Not useful	%	4.5	5.6	2.4	6.0	
	Unsure	%	4.2	5.1	4.3	3.1	



			Ontario 2020-06	Zero in PS	One in PS	Two or more in PS	Refusal/no answer
Question 12 - Would you support, somewhat support, somewhat oppose or oppose restarting schools by having students attend in-person part-time, in addition to online learning?	Total	Unwgt N	2019	1298	426	257	38
		Wgt N	2011	1286	440	248	38
	Support	%	26.1	26.6	25.6	23.2	33.4
	Somewhat support	%	44.8	43.3	47.1	50.2	33.6
	Somewhat not support	%	9.9	9.7	10.2	9.3	18.0
	Not support	%	9.0	8.3	10.0	11.3	1.9
	Unsure	%	10.3	12.1	7.1	5.9	13.1



Is it important, somewhat important, somewhat not important or not important to consider each of the following when thinking of a return to in-person instruction in schools? [RANDOMIZE]

			Ontario 2020-06	Zero in PS	One in PS	Two or more in PS	Refusal/no answer
Question 13 - Advice of healthcare professionals?	Total	Unwgt N	2019	1298	426	257	38
		Wgt N	2011	1286	440	248	38
	Important	%	75.6	78.0	67.0	78.7	74.2
	Somewhat important	%	18.8	16.0	27.9	16.5	23.8
	Somewhat not important	%	1.7	1.2	3.7	1.0	0.0
	Not important	%	1.1	1.0	0.8	2.6	0.0
	Unsure	%	2.8	3.9	0.6	1.2	2.1



Is it important, somewhat important, somewhat not important or not important to consider each of the following when thinking of a return to in-person instruction in schools? [RANDOMIZE]

			Ontario 2020-06	Zero in PS	One in PS	Two or more in PS	Refusal/no answer
Question 14 - Need for childcare in order to re-open economy	Total	Unwgt N	2019	1298	426	257	38
		Wgt N	2011	1286	440	248	38
	Important	%	52.9	55.2	47.7	51.3	44.3
	Somewhat important	%	31.4	28.7	37.4	33.9	40.0
	Somewhat not important	%	6.4	6.1	7.5	7.0	4.4
	Not important	%	4.2	4.4	3.8	4.3	5.6
	Unsure	%	5.0	5.7	3.6	3.7	5.7



Is it important, somewhat important, somewhat not important or not important to consider each of the following when thinking of a return to in-person instruction in schools? [RANDOMIZE]

			Ontario 2020-06	Zero in PS	One in PS	Two or more in PS	Refusal/no answer
Question 15 - Educational needs of children	Total	Unwgt N	2019	1298	426	257	38
		Wgt N	2011	1286	440	248	38
	Important	%	74.6	75.1	68.8	81.5	79.6
	Somewhat important	%	19.8	19.0	26.1	12.8	18.3
	Somewhat not important	%	1.8	1.4	2.9	1.8	0.0
	Not important	%	1.0	0.6	1.4	2.1	0.0
	Unsure	%	2.9	3.9	0.8	1.8	2.1



Is it important, somewhat important, somewhat not important or not important to consider each of the following when thinking of a return to in-person instruction in schools? [RANDOMIZE]

			Ontario 2020-06	Zero in PS	One in PS	Two or more in PS	Refusal/no answer
Question 16 - Mental health needs of children	Total	Unwgt N	2019	1298	426	257	38
		Wgt N	2011	1286	440	248	38
	Important	%	72.6	74.2	68.9	71.9	66.5
	Somewhat important	%	20.3	18.6	25.0	19.6	30.2
	Somewhat not important	%	2.9	2.2	4.0	4.4	1.2
	Not important	%	1.4	1.1	0.9	3.9	0.0
	Unsure	%	2.8	3.9	1.2	0.3	2.1



Is it important, somewhat important, somewhat not important or not important to consider each of the following when thinking of a return to in-person instruction in schools? [RANDOMIZE]

			Ontario 2020-06	Zero in PS	One in PS	Two or more in PS	Refusal/no answer
Question 17 - Staff Health / Worker Safety	Total	Unwgt N	2019	1298	426	257	38
		Wgt N	2011	1286	440	248	38
	Important	%	77.4	78.9	74.8	75.7	67.8
	Somewhat important	%	16.9	15.1	20.5	18.2	24.0
	Somewhat not important	%	2.1	1.6	3.1	3.0	1.2
	Not important	%	1.0	0.8	0.6	2.0	3.7
	Unsure	%	2.7	3.5	1.0	1.0	3.3



Our last few questions will help us group responses. How many children, if any do you have in the public school system? Ontario 2020-06 Refusal/no answer Zero One Two or more 1140 685 269 23 Question 18 - Is there anything else that Total Unwgt N 163 should be considered when deciding about a return to in-person instruction in 276 23 Wgt N 1145 685 162 schools? [OPEN] *Continued on next page Nothing else % 24.0 23.6 25.9 20.7 Class size/reduce number of children per 10.1 10.7 6.6 13.5 class/social distancing Health and safety of all/Following health % 17.1 15.5 23.6 14.8 and safety protocols Sanitizing/cleaning 2.9 4.2 3.8 % 2.1 Up to date cases of COVID-19 % 5.1 5.4 2.6 7.7 infections/risk of second wave Regular testing for children and % 3.0 3.8 2.2 1.4 teachers/protocol if positive testing Review curriculum/flexible school % 4.3 4.2 2.8 8.0 hours/online learning options Children's social and educational needs 4.6 5.1 4.6 1.6 Safe transportation/buses % 1.8 2.4 1.0 0.7 The parents (their time/work schedule, % 2.6 2.3 4.1 2.0 their opinion) PPE (Masks, gloves, % 3.1 3.7 2.4 1.9 Vaccine/wait until COVID-19 is over 3.1 2.6 4.0 3.8 Teacher's workload/support for teachers 2.3 1.8 1.0 5.2 Those who do not have access to high 1.1 1.4 0.0 2.1

Nanos conducted a representative online survey of 2,019 Ontarians 18 years of age and older, between June 23rd and 28th, 2020. *Please note that some results have been shaded due to small sample size.

speed internet/a computer



		Our last few question	ns will help us group resp	onses. How many children,	if any do you have in the pul	olic school system?
		Ontario 2020-06	Zero	One	Two or more	Refusal/no answer
Thoughtful planning/case by case basis	%	3.3	3.8	1.9	4.1	
Kids spreading the disease/Protecting high risk individuals (teachers, children, families)	%	1.3	1.6	1.0	0.4	
It should be full-time/back to normal	%	2.0	1.7	2.1	3.1	
Other	%	2.5	2.0	4.0	1.8	
The cost/budget	%	0.6	1.0	0.2	0.0	
Unsure	%	5.1	5.4	5.7	3.3	



All schools will have to make significant changes to the way students are transported to and from school as well as the physical setting of classrooms and common areas in schools to ensure proper social distancing. In terms of additional or increased areas for government funding, would you support, somewhat support, somewhat oppose or oppose each of the following? [RANDOMIZE]

			Ontario 2020-06	Zero in PS	One in PS	Two or more in PS	Refusal/no answer
Question 19 - More funding for transportation to allow for more school busses	Total	Unwgt N	2019	1298	426	257	38
		Wgt N	2011	1286	440	248	38
	Support	%	34.1	32.6	35.7	39.9	30.2
	Somewhat support	%	34.1	33.2	36.8	34.2	31.3
	Somewhat not support	%	12.8	13.2	15.2	7.0	7.5
	Not support	%	9.6	10.4	6.0	11.3	11.3
	Unsure	%	9.4	10.5	6.3	7.6	19.8



All schools will have to make significant changes to the way students are transported to and from school as well as the physical setting of classrooms and common areas in schools to ensure proper social distancing. In terms of additional or increased areas for government funding, would you support, somewhat support, somewhat oppose or oppose each of the following? [RANDOMIZE]

			Ontario 2020-06	Zero in PS	One in PS	Two or more in PS	Refusal/no answer
Question 20 - More funding for additional caretaking and cleaning supplies	Total	Unwgt N	2019	1298	426	257	38
		Wgt N	2011	1286	440	248	38
	Support	%	52.5	51.1	55.1	56.6	41.7
	Somewhat support	%	32.7	32.9	31.8	32.1	39.7
	Somewhat not support	%	6.9	6.4	7.9	7.0	11.7
	Not support	%	3.3	3.9	2.6	1.7	1.2
	Unsure	%	4.6	5.7	2.7	2.5	5.7



All schools will have to make significant changes to the way students are transported to and from school as well as the physical setting of classrooms and common areas in schools to ensure proper social distancing. In terms of additional or increased areas for government funding, would you support, somewhat support, somewhat oppose or oppose each of the following? [RANDOMIZE]

			Ontario 2020-06	Zero in PS	One in PS	Two or more in PS	Refusal/no answer
Question 21 - More funding for technology – this includes devices for students and equipment for teachers and education workers, as well as increasing the infrastructure for those areas in the province with limited access	Total	Unwgt N	2019	1298	426	257	38
		Wgt N	2011	1286	440	248	38
	Support	%	50.1	46.7	54.9	60.9	40.0
	Somewhat support	%	35.2	37.0	33.3	29.2	38.2
	Somewhat not support	%	5.8	5.5	7.0	5.1	9.6
	Not support	%	3.6	4.4	2.1	2.3	3.7
	Unsure	%	5.2	6.5	2.8	2.4	8.5



All schools will have to make significant changes to the way students are transported to and from school as well as the physical setting of classrooms and common areas in schools to ensure proper social distancing. In terms of additional or increased areas for government funding, would you support, somewhat support, somewhat oppose or oppose each of the following? [RANDOMIZE]

			Ontario 2020-06	Zero in PS	One in PS	Two or more in PS	Refusal/no answer
Question 22 - More funding for those students with special education needs	Total	Unwgt N	2019	1298	426	257	38
		Wgt N	2011	1286	440	248	38
	Support	%	53.6	52.8	51.5	60.5	58.2
	Somewhat support	%	30.3	29.5	36.5	25.0	22.8
	Somewhat not support	%	6.0	6.2	5.6	5.8	2.0
	Not support	%	3.5	4.1	1.7	4.2	0.0
	Unsure	%	6.6	7.4	4.7	4.5	17.0



All schools will have to make significant changes to the way students are transported to and from school as well as the physical setting of classrooms and common areas in schools to ensure proper social distancing. In terms of additional or increased areas for government funding, would you support, somewhat support, somewhat oppose or oppose each of the following? [RANDOMIZE]

			Ontario 2020-06	Zero in PS	One in PS	Two or more in PS	Refusal/no answer
Question 23 - More funding for those students who are considered marginalized and/or need help to catch up due to the learning gap created by the pandemic	Total	Unwgt N	2019	1298	426	257	38
		Wgt N	2011	1286	440	248	38
	Support	%	53.0	51.9	54.0	59.3	39.0
	Somewhat support	%	32.0	32.2	33.6	27.8	34.9
	Somewhat not support	%	5.0	4.3	7.1	4.4	7.5
	Not support	%	3.8	4.2	2.7	4.5	0.0
	Unsure	%	6.2	7.5	2.5	4.0	18.6



All schools will have to make significant changes to the way students are transported to and from school as well as the physical setting of classrooms and common areas in schools to ensure proper social distancing. In terms of additional or increased areas for government funding, would you support, somewhat support, somewhat oppose or oppose each of the following? [RANDOMIZE]

			Ontario 2020-06	Zero in PS	One in PS	Two or more in PS	Refusal/no answer
Question 24 - More online learning professional development for teachers	Total	Unwgt N	2019	1298	426	257	38
		Wgt N	2011	1286	440	248	38
	Support	%	44.3	41.4	50.5	49.8	33.4
	Somewhat support	%	35.3	36.3	32.8	33.7	40.3
	Somewhat not support	%	7.2	7.2	8.2	6.3	3.5
	Not support	%	6.5	7.1	4.8	5.3	12.6
	Unsure	%	6.8	8.0	3.7	5.0	10.1



All schools will have to make significant changes to the way students are transported to and from school as well as the physical setting of classrooms and common areas in schools to ensure proper social distancing. In terms of additional or increased areas for government funding, would you support, somewhat support, somewhat oppose or oppose each of the following? [RANDOMIZE]

			Ontario 2020-06	Zero in PS	One in PS	Two or more in PS	Refusal/no answer
Question 25 - More funding for increased online course options for secondary school students	Total	Unwgt N	2019	1298	426	257	38
		Wgt N	2011	1286	440	248	38
	Support	%	42.1	39.4	48.6	44.6	39.1
	Somewhat support	%	36.7	36.8	35.2	37.7	40.8
	Somewhat not support	%	8.3	8.5	8.2	7.3	10.0
	Not support	%	6.6	7.9	4.2	5.4	1.6
	Unsure	%	6.3	7.3	3.7	5.0	8.5



All schools will have to make significant changes to the way students are transported to and from school as well as the physical setting of classrooms and common areas in schools to ensure proper social distancing. In terms of additional or increased areas for government funding, would you support, somewhat support, somewhat oppose or oppose each of the following? [RANDOMIZE]

			Ontario 2020-06	Zero in PS	One in PS	Two or more in PS	Refusal/no answer
Question 26 - More funding to allow boards to be creative in their learning environments, i.e. outside settings	Total	Unwgt N	2019	1298	426	257	38
		Wgt N	2011	1286	440	248	38
	Support	%	38.9	36.2	42.4	46.2	44.8
	Somewhat support	%	38.1	36.2	43.0	40.4	30.0
	Somewhat not support	%	9.0	10.3	8.6	3.8	1.2
	Not support	%	6.2	7.5	2.8	5.4	8.5
	Unsure	%	7.8	9.9	3.1	4.2	15.5



Are you concerned, somewhat concerned, somewhat not concerned or not concerned about each of the following? [ROTATE]

			Ontario 2020-06	Zero in PS	One in PS	Two or more in PS	Refusal/no answer
Question 27 - The pandemic's effects on students' mental health	Total	Unwgt N	2019	1298	426	257	38
		Wgt N	2011	1286	440	248	38
	Concerned	%	53.7	49.8	59.7	61.8	62.2
	Somewhat concerned	%	31.5	34.3	27.6	25.6	21.9
	Somewhat not concerned	%	8.9	8.9	8.5	9.1	11.8
	Not concerned	%	3.3	3.8	2.3	2.5	1.9
	Unsure	%	2.7	3.3	1.9	1.0	2.1



Are you concerned, somewhat concerned, somewhat not concerned or not concerned about each of the following? [ROTATE]

Our last few questions will help us group responses. How many children, if any do you have in the public school system?

			Ontario 2020-06	Zero in PS	One in PS	Two or more in PS	Refusal/no answer
Question 28 - The pandemic's effects on teachers' and education workers' mental health	Total	Unwgt N	2019	1298	426	257	38
		Wgt N	2011	1286	440	248	38
	Concerned	%	39.7	37.4	42.6	47.1	39.3
	Somewhat concerned	%	35.6	36.0	36.9	32.4	30.8
	Somewhat not concerned	%	12.6	13.5	10.7	10.2	19.6
	Not concerned	%	9.1	10.0	7.1	8.4	8.2
	Unsure	%	2.9	3.2	2.7	1.9	2.1

			Ontario 2020-06	Zero in PS	One in PS	Two or more in PS	Refusal/no answer
Question 29 - What is a more important spending priority for the government? [ROTATE]	Total	Unwgt N	2019	1298	426	257	38
		Wgt N	2011	1286	440	248	38
	Spending money on public education	%	50.6	45.5	59.7	60.9	49.2
	Eliminating the deficit and paying down the debt	%	27.3	30.4	21.1	20.8	33.7
	Unsure	%	22.2	24.1	19.1	18.2	17.1

NANOS

			Ur	ban/Rural	
			Ontario 2020-06	Urban	Rural
Question 1 - If upon the advice of the Chief Medical Officer of health, the government decides to re-open schools in September, how comfortable would you be with students, staff and education workers returning to the school environment?	Total	Unwgt N	2019	1759	260
		Wgt N	2011	1820	191
	Comfortable	%	16.9	16.9	17.2
school environment:	Somewhat comfortable	%	35.0	35.1	34.1
	Somewhat uncomfortable	%	26.8	26.9	26.1
	Uncomfortable	%	15.2	15.3	14.4
	Unsure	%	6.0	5.8	8.2

			Ontario 2020-06	Urban	Rural
Question 2 - Are you likely, somewhat likely, somewhat not likely or not likely	Total	Unwgt N	2019	1759	260
to keep your child home from school this coming September?		Wgt N	2011	1820	191
• /	Likely	%	9.7	9.9	8.1
	Somewhat likely	%	20.2	21.0	12.6
	Somewhat not likely	%	17.8	17.6	20.0
	Not likely	%	23.6	23.2	27.8
	Unsure	%	28.6	28.3	31.4

Urban/Rural

			Ontario 2020-06	Urban	Rural
Question 3 - Would you support, somewhat support, somewhat oppose	Total	Unwgt N	2019	1759	260
or oppose a mixed model of education delivery in which a portion of the		Wgt N	2011	1820	191
student's education is delivered in- person and a portion delivered online?	Support	%	28.1	28.3	25.8
person and a portion delivered online:	Somewhat support	%	44.2	44.8	38.5
	Somewhat not support	%	10.5	10.5	10.9
	Not support	%	8.8	8.5	11.4
	Unsure	%	8.3	7.8	13.4



When undertaking online learning, is it important, somewhat important, somewhat not important or not important for students of each of the following types to also have real-time / live interaction with their teacher and other students? [RANDOMIZE]

			Ur		
			Ontario 2020-06	Urban	Rural
Question 4 - Kindergarten – Grade 3 students	Total	Unwgt N	2019	1759	260
		Wgt N	2011	1820	191
	Important	%	63.9	63.5	67.7
	Somewhat important	%	21.4	21.4	20.7
	Somewhat unimportant	%	5.4	5.5	4.5
	Unimportant	%	4.7	5.1	1.5
	Unsure	%	4.6	4.4	5.6


When undertaking online learning, is it important, somewhat important, somewhat not important or not important for students of each of the following types to also have real-time / live interaction with their teacher and other students? [RANDOMIZE]

			Urban/Rural			
			Ontario 2020-06	Urban	Rural	
Question 5 - Grades 4-8	Total	Unwgt N	2019	1759	260	
		Wgt N	2011	1820	191	
	Important	%	63.8	62.9	72.5	
	Somewhat important	%	26.6	27.3	19.4	
	Somewhat unimportant	%	4.2	4.3	2.5	
	Unimportant	%	1.5	1.6	0.4	
	Unsure	%	4.0	3.9	5.2	



When undertaking online learning, is it important, somewhat important, somewhat not important or not important for students of each of the following types to also have real-time / live interaction with their teacher and other students? [RANDOMIZE]

			Ur	ban/Rural	
			Ontario 2020-06	Urban	Rural
Question 6 - Secondary	Total	Unwgt N	2019	1759	260
		Wgt N	2011	1820	191
	Important	%	52.0	51.0	61.5
	Somewhat important	%	32.4	33.0	26.3
	Somewhat unimportant	%	7.8	8.1	5.2
	Unimportant	%	3.6	3.8	2.2
	Unsure	%	4.1	4.0	4.9
			Ur	ban/Rural	
			Ontario 2020-06	Urban	Rural
Question 7 - During the current school year, did your household have any	Total	Unwgt N	2019	1759	260
experience with online learning?		Wgt N	2011	1820	191
	Yes	%	46.5	47.2	40.4
	No	%	53.5	52.8	59.6
			Ur	ban/Rural	
			Ontario 2020-06		Dural
Question 8 – [EXPERIENCE WITH	Total	Unwgt N	936	Urban 827	Rural 109
ONLINE LEARNING ONLY] Was the online learning experience positive,		Wgt N	934	857	77
somewhat positive, somewhat negative or negative?	Positive	%	20.9	21.3	17.1
	Somewhat positive	%	48.3	48.5	46.1
	Somewhat negative	%	20.8	20.9	20.7
	Negative	%	7.3	6.9	12.4
	Unsure	%	2.6	2.5	3.7



NANOS

			Urban/Rural		
			Ontario 2020-06	Urban	Rural
Question 9 – [EXPERIENCE WITH ONLINE LEARNING] What would have made the online learning experience	Total	Unwgt N	841	738	103
better? [OPEN]		Wgt N	848	775	73
	Better Internet connection/better technology/platform	%	10.9	10.3	17.3
	Nothing	%	10.0	9.7	13.2
	More preparation from teachers and boards	%	5.0	5.2	2.8
	Smaller class sizes/meet ups in small groups	%	0.9	0.9	0.8
	More resources for parents and students/instructions on what to do	%	8.8	8.7	9.7
	More hands on learning/more interactive	%	3.4	3.4	2.8
	More time to complete tasks/more flexible	%	2.7	2.9	0.0
	Direct interaction with teachers/one- on-one time	%	15.6	16.0	11.8
	More structured/organized	%	7.3	7.6	3.9
	Have more live classes/meetings/interactions with peers	%	12.8	13.2	8.7
	Rely less on parents/hard to find time to help the children	%	1.8	1.4	5.4
	Really hard for children with trouble in school/young kids/they are struggling	%	2.4	2.4	1.7
	Better quality work/more work/more subjects	%	4.9	4.8	6.3
	More accountability/mandatory participation	%	2.3	2.4	1.7
	Other	%	7.3	7.0	10.4
	Unsure	%	4.1	4.1	3.5

Urban/Rural



			Ontario 2020-06	Urban	Rural
Question 10 - [EXPERIENCE WITH ONLINE LEARNING ONLY] Did the online	Total	Unwgt N	934	825	109
learning take place live in real-time with other students?		Wgt N	932	855	77
	Yes, all the time	%	17.1	17.9	7.9
	Yes, sometimes	%	51.2	51.8	44.3
	Never took place real-time	%	31.7	30.3	47.7
			Ur	ban/Rural	
			Ontario 2020-06	Urban	Rural
Question 11 - [EXPERIENCE WITH REAL-	Total	Unwgt N	613	556	57
TIME ONLINE LEARNING ONLY] Was the real-time online experience with other students useful, somewhat useful,		Wgt N	636	596	40
somewhat not useful or not useful?	Useful	%	24.5	25.1	15.0
	Somewhat useful	%	52.7	53.3	43.7
	Somewhat not useful	%	14.1	13.6	21.8
	Not useful	%	4.5	4.1	10.8
	Unsure	%	4.2	3.9	8.6
			Ur	ban/Rural	
			Ontario 2020-06	Urban	Rural
Question 12 - Would you support,	Total	Unwgt N	2019	1759	260
somewhat support, somewhat oppose or oppose restarting schools by having		Wgt N	2011	1820	191
students attend in-person part-time, in addition to online learning?	Support	%	26.1	26.1	25.8
	Somewhat support	%	44.8	44.4	48.5

%

%

9.9

9.0

10.3

10.2

9.1

10.2

7.0

7.4

11.4

Somewhat not support

Not support

Unsure



Is it important, somewhat important, somewhat not important or not important to consider each of the following when thinking of a return to in-person instruction in schools?

[RANDOMIZE]

		•			
			Urba	ban/Rural	
			Ontario 2020-06	Urban	Rural
Question 13 - Advice of healthcare professionals?	Total	Unwgt N	2019	1759	260
		Wgt N	2011	1820	191
	Important	%	75.6	75.3	79.0
	Somewhat important	%	18.8	19.3	14.0
	Somewhat not important	%	1.7	1.8	0.9
	Not important	%	1.1	1.1	1.5
	Unsure	%	2.8	2.6	4.5

Is it important, somewhat important, somewhat not important or not important to consider each of the following when thinking of a return to in-person instruction in schools? [RANDOMIZE]

			Urban/Rural		
			Ontario 2020-06	Urban	Rural
Question 14 - Need for childcare in order to re-open economy	Total	Unwgt N	2019	1759	260
		Wgt N	2011	1820	191
	Important	%	52.9	52.3	58.9
	Somewhat important	%	31.4	32.5	21.8
	Somewhat not important	%	6.4	6.6	5.2
	Not important	%	4.2	4.3	4.1
	Unsure	%	5.0	4.5	9.9



Is it important, somewhat important, somewhat not important or not important to consider each of the following when thinking of a return to in-person instruction in schools?

[RANDOMIZE]

			Urban/Rural		
			Ontario 2020-06	Urban	Rural
Question 15 - Educational needs of children	Total	Unwgt N	2019	1759	260
oa.c.i		Wgt N	2011	1820	191
	Important	%	74.6	74.0	79.7
	Somewhat important	%	19.8	20.4	13.4
	Somewhat not important	%	1.8	1.8	1.9
	Not important	%	1.0	1.1	0.0
	Unsure	%	2.9	2.7	5.0

Is it important, somewhat important, somewhat not important or not important to consider each of the following when thinking of a return to in-person instruction in schools?

[RANDOMIZE]

			Urban/Rural		
			Ontario 2020-06	Urban	Rural
Question 16 - Mental health needs of	Total	Unwgt N	2019	1759	260
children		Wgt N	2011	1820	191
	Important	%	72.6	71.8	80.0
	Somewhat important	%	20.3	21.1	12.9
	Somewhat not important	%	2.9	3.0	1.7
	Not important	%	1.4	1.5	0.5
	Unsure	%	2.8	2.6	5.0



NANOS

Is it important, somewhat important, somewhat not important or not important to consider each of the following when thinking of a return to in-person instruction in schools?

[RANDOMIZE]

			Urban/Rural		
			Ontario 2020-06	Urban	Rural
Question 17 - Staff Health / Worker Safety	Total	Unwgt N	2019	1759	260
,		Wgt N	2011	1820	191
	Important	%	77.4	76.7	84.2
	Somewhat important	%	16.9	17.6	9.8
	Somewhat not important	%	2.1	2.1	1.5
	Not important	%	1.0	1.1	0.0
	Unsure	%	2.7	2.5	4.5

			Ur	ban/Rural	
			Ontario 2020-06	Urban	Rural
Question 18 - Is there anything else that	Total	Unwgt N	1140	997	143
should be considered when deciding		Wgt N	1145	1040	105
about a return to in-person instruction in schools? [OPEN]	Nothing else	%	24.0	24.2	22.5
in schools: [Of EN]	Class size/reduce number of children per class/social distancing	%	10.1	10.2	9.3
	Health and safety of all/Following health and safety protocols	%	17.1	17.2	16.4
	Sanitizing/cleaning	%	2.9	3.0	2.3
	Up to date cases of COVID-19 infections/risk of second wave	%	5.1	5.1	5.5
	Regular testing for children and teachers/protocol if positive testing	%	3.0	3.1	1.9
	Review curriculum/flexible school hours/online learning options	%	4.3	4.1	6.5
	Children's social and educational needs	%	4.6	4.1	10.0
	Safe transportation/buses	%	1.8	1.8	1.6
	The parents (their time/work schedule, their opinion)	%	2.6	2.9	0.6
	PPE (Masks, gloves,	%	3.1	3.3	0.6
	Vaccine/wait until COVID-19 is over	%	3.1	3.2	2.1
	Teacher's workload/support for teachers	%	2.3	2.2	3.0
	Those who do not have access to high speed internet/a computer	%	1.1	1.0	2.0
	Thoughtful planning/case by case basis	%	3.3	3.2	4.3
	Kids spreading the disease/Protecting high risk individuals (teachers, children, families)	%	1.3	1.1	3.2
	It should be full-time/back to normal	%	2.0	1.9	2.3
	Other	%	2.5	2.8	0.0
	The cost/budget	%	0.6	0.7	0.0
	Unsure	%	5.1	5.1	5.9



All schools will have to make significant changes to the way students are transported to and from school as well as the physical setting of classrooms and common areas in schools to ensure proper social distancing. In terms of additional or increased areas for government funding, would you support, somewhat support, somewhat oppose or oppose each of the following? [RANDOMIZE]

			Urban/Rural		
			Ontario 2020-06	Urban	Rural
Question 19 - More funding for transportation to allow for more school	Total	Unwgt N	2019	1759	260
busses		Wgt N	2011	1820	191
	Support	%	34.1	33.7	38.3
	Somewhat support	%	34.1	34.2	32.9
	Somewhat not support	%	12.8	13.1	9.4
	Not support	%	9.6	9.5	10.3
	Unsure	%	9.4	9.4	9.1

		Urban/Rural		
		Ontario 2020-06	Urban	Rural
Total	Unwgt N	2019	1759	260
	Wgt N	2011	1820	191
Support	%	52.5	52.2	55.7
Somewhat support	%	32.7	33.6	23.4
Somewhat not support	%	6.9	6.8	8.4
Not support	%	3.3	3.2	4.5
Unsure	%	4.6	4.3	8.0
	Support Somewhat support Somewhat not support Not support	Wgt N Support % Somewhat support % Somewhat not support % Not support %	Ontario 2020-06 Total Unwgt N 2019 Wgt N 2011 Support % 52.5 Somewhat support % 32.7 Somewhat not support % 6.9 Not support % 3.3	Ontario 2020-06 Urban Total Unwgt N 2019 1759 Wgt N 2011 1820 Support % 52.5 52.2 Somewhat support % 32.7 33.6 Somewhat not support % 6.9 6.8 Not support % 3.3 3.2



All schools will have to make significant changes to the way students are transported to and from school as well as the physical setting of classrooms and common areas in schools to ensure proper social distancing. In terms of additional or increased areas for government funding, would you support, somewhat support, somewhat oppose or oppose each of the following? [RANDOMIZE]

		-	Urban/Rural		
			Ontario 2020-06	Urban	Rural
Question 21 - More funding for technology – this includes devices for students and equipment for teachers and education workers, as well as increasing the infrastructure for those areas in the province with limited access	Total	Unwgt N	2019	1759	260
		Wgt N	2011	1820	191
	Support	%	50.1	50.2	49.4
	Somewhat support	%	35.2	35.7	30.6
	Somewhat not support	%	5.8	5.8	6.3
	Not support	%	3.6	3.5	4.3
	Unsure	%	5.2	4.8	9.4

		-	Urban/Rural		
			Ontario 2020-06	Urban	Rural
Question 22 - More funding for those students with special education needs	Total	Unwgt N	2019	1759	260
		Wgt N	2011	1820	191
	Support	%	53.6	53.6	53.2
	Somewhat support	%	30.3	30.5	28.7
	Somewhat not support	%	6.0	5.9	6.8
	Not support	%	3.5	3.3	5.1
	Unsure	%	6.6	6.7	6.3



All schools will have to make significant changes to the way students are transported to and from school as well as the physical setting of classrooms and common areas in schools to ensure proper social distancing. In terms of additional or increased areas for government funding, would you support, somewhat support, somewhat oppose or oppose each of the following? [RANDOMIZE]

			Urban/Rural		
			Ontario 2020-06	Urban	Rural
Question 23 - More funding for those students who are considered marginalized and/or need help to catch	Total	Unwgt N	2019	1759	260
up due to the learning gap created by the pandemic		Wgt N	2011	1820	191
	Support	%	53.0	52.9	54.4
	Somewhat support	%	32.0	32.5	27.9
	Somewhat not support	%	5.0	4.9	5.6
	Not support	%	3.8	3.7	5.1
	Unsure	%	6.2	6.1	7.0

			Urban/Rural		
			Ontario 2020-06	Urban	Rural
Question 24 - More online learning professional development for teachers	Total	Unwgt N	2019	1759	260
		Wgt N	2011	1820	191
	Support	%	44.3	44.8	38.7
	Somewhat support	%	35.3	35.6	32.4
	Somewhat not support	%	7.2	6.8	10.7
	Not support	%	6.5	6.1	10.6
	Unsure	%	6.8	6.7	7.6



All schools will have to make significant changes to the way students are transported to and from school as well as the physical setting of classrooms and common areas in schools to ensure proper social distancing. In terms of additional or increased areas for government funding, would you support, somewhat support, somewhat oppose or oppose each of the following? [RANDOMIZE]

Unwgt N Wgt N	Ontario 2020-06 2019 2011	Urban 1759	Rural 260
•			260
Wgt N	2011		
		1820	191
%	42.1	42.4	39.3
%	36.7	36.8	35.1
%	8.3	8.4	7.7
%	6.6	6.4	8.8
%	6.3	6.0	9.1
	% % %	% 36.7 % 8.3 % 6.6	% 36.7 36.8 % 8.3 8.4 % 6.6 6.4

			Urban/Rural		
			Ontario 2020-06	Urban	Rural
Question 26 - More funding to allow boards to be creative in their learning environments, i.e. outside settings	Total	Unwgt N	2019	1759	260
		Wgt N	2011	1820	191
	Support	%	38.9	38.8	39.8
	Somewhat support	%	38.1	38.6	33.0
	Somewhat not support	%	9.0	8.8	10.2
	Not support	%	6.2	6.1	7.5
	Unsure	%	7.8	7.6	9.6



Are you concerned, somewhat concerned, somewhat not concerned or not concerned about each of the following? [ROTATE]

			Urban/Rural		
			Ontario 2020-06	Urban	Rural
Question 27 - The pandemic's effects on students' mental health	Total	Unwgt N	2019	1759	260
on students mental health		Wgt N	2011	1820	191
	Concerned	%	53.7	54.0	50.8
	Somewhat concerned	%	31.5	31.2	34.5
	Somewhat not concerned	%	8.9	9.2	6.5
	Not concerned	%	3.3	3.1	4.7
	Unsure	%	2.7	2.6	3.5

 $Are you concerned, somewhat concerned, somewhat not concerned or not concerned about each of the following? \cite{Concerned} (ROTATE) and the following of th$

			Ontario 2020-06	Urban	Rural
Question 28 - The pandemic's effects on teachers' and education workers' mental health	Total	Unwgt N	2019	1759	260
		Wgt N	2011	1820	191
	Concerned	%	39.7	40.2	35.7
	Somewhat concerned	%	35.6	35.3	39.2
	Somewhat not concerned	%	12.6	12.9	9.8
	Not concerned	%	9.1	8.9	10.7
	Unsure	%	2.9	2.7	4.5

Urban/Rural

			Ontario 2020-06	Urban	Rural
Question 29 - What is a more important spending priority for the government? [ROTATE]	Total	Unwgt N	2019	1759	260
		Wgt N	2011	1820	191
	Spending money on public education	%	50.6	50.8	48.0
	Eliminating the deficit and paying down the debt	%	27.3	27.1	28.8
	Unsure	%	22.2	22.1	23.2